Box 308 Dawson City, YT Y0B 1G0 PH: 867-993-7400 FAX: 867-993-7434 www.cityofdawson.ca



## NOTICE OF SPECIAL COUNCIL MEETING #C23-05

This is to inform you a special meeting of City Council will be held as follows:

DATE OF MEETING:WEDNESDAY, March 22, 2023PLACE OF MEETING:COUNCIL CHAMBERS, CITY OFFICE

## JOIN ZOOM MEETING:

https://us02web.zoom.us/j/88998381788?pwd=WEp2MnNtWk90a25a YUx4UnNzK3JRdz09

MEETING ID:	889 9838 1788
PASSCODE:	312216

TIME OF MEETING: 7:00 PM

## PURPOSE OF MEETING:

- 1. Annual Operating Budget and Capital Expenditure Bylaw (2023-01)
- 2. Fees & Charges 2023 Amendment Bylaw (2023-03)-First Reading
- 3. 2023 Tax Levy Bylaw (2023-02)-First Reading
- 4. Public Questions

DATE MEETING REQUESTED: MEETING REQUESTED BY: March 8, 2023 WILLIAM KENDRICK, MAYOR

David Henderson, CAO

March 22, 2022 Date

	1	1				
					2023	2023 2nd
		2020 Actual	2021 Actual	2022 YTD	Provisional	Reading (Draft)
	JF:	2020 / 10100	Lozi Addai	2022 112		3( ) 4
	ral Municipality:					
	General Taxation	2,210,835	2,234,823	2,375,073	2,409,274	2,515,346
	Grants in Lieu of Taxes	1,003,355	1,011,280	1,074,139	1,082,732	1,145,983
	Grants	2,711,465	2,710,181	2,618,245	2,640,150	2,640,150
	Penalties and Interest	5,895	23,917	28,942	16,600	16,600
	Other Revenue	4,834	29,634	10,771	38,208	12,000
	Sale of Services	100,514	156,154	129,952	117,830	128,046
Total	General Municipality:	6,117,177	6,134,702	6,237,122	6,304,794	6,458,125
		0,117,177	0,104,702	0,207,122	0,004,704	0,400,120
Cable		208,392	221,460	225,933	221,400	257,284
			,		,	
Prote	ctive Services:					
	Fire Protection	73,700	71,380	80,650	71,955	81,955
+	Emergency Measures	-	-	1,184	-	-
	Bylaw Enforcement	1,435	3,025	7,601	6,000	6,000
Total	Protective Services:	75,135	74,405	89,435	77,955	87,955
			,		,	
Public	c Works:					
	Water Service	911,227	914,873	930,713	948,060	1,002,059
1	Sewer Service	618,932	622,012	624,559	638,520	679,948
-	Waste Management	354,402	363,896	423,619	487,020	523,724
+	Other Revenue	78,643	51,724	70,405	106,500	111,500
Total	Public Works:	2,017,175	1,842,049	2,049,296	2,180,100	2,317,231
Publie	c Health - Cemetery	2,723	2,400	4,300	4,300	4,300
Plann	ning	22,071	71,715	22,516	95,000	94,300
Recre	eation:					
	Recreation Common	38,712	54,759	62,264	63,051	64,051
	Programming & Events	27,532	94,196	53,450	61,000	65,579
	AMFRC	40,474	80,105	54,819	57,500	59,805
	Water Front	14,200	42,279	47,089	42,000	50,150
	Pool	-	11,686	17,970	19,250	20,388
	Green Space	4,585	8,282	17,395	26,000	39,761
Total	Recreation:	125,503	291,307	252,987	268,801	299,734
<u>FOTAL I</u>	REVENUE:	8,568,176	8,638,038	8,881,589	9,152,350	9,518,930
	DITURES:					
Gene	ral Municipality:	110.007	1== 000		100.070	(00.00)
	Mayor and Council	143,295	157,223	169,717	190,670	193,204
<b>_</b>	Council Election	-	8,370	8,492	-	-
	Grants/Subsidies	164,275	185,463	169,028	206,839	200,523
	Administration	1,124,172	1,195,795	1,214,463	1,225,413	1,325,250
_		5,860	2,668	9,911	21,600	24,100
<u> </u>	Other Property Expenses		445 500			
	Computer Information Systems	93,479	115,589	91,527	104,000	104,000
	Computer Information Systems Communications	93,479 8,508	24,541	68,073	82,676	29,700
	Computer Information Systems Communications Municipal Safety Program	93,479 8,508 10,711	24,541 5,490	68,073 6,625	82,676 4,477	29,700 4,477
Total	Computer Information Systems Communications	93,479 8,508	24,541	68,073	82,676	29,700
Total	Computer Information Systems Communications Municipal Safety Program	93,479 8,508 10,711	24,541 5,490	68,073 6,625	82,676 4,477	29,700 4,477
Total	Computer Information Systems Communications Municipal Safety Program General Municipality:	93,479 8,508 10,711	24,541 5,490	68,073 6,625	82,676 4,477	29,700 4,477

				2023	2023 2nd
	2020 Actual	2021 Actual	2022 YTD	Provisional	Reading (Draft
Protective Services:					
Fire Protection	298,767	310,706	299,873	361,918	403,100
Emergency Measures	24,816	22,301	25,462	25,772	29,098
Bylaw Enforcement	119,338	98,001	116,557	161,045	159,100
Total Protective Services:	442,921	431,008	441,892	548,735	591,298
Public Works:					
Common	481,902	371,015	478,149	511,795	480,545
Roads and Streets - Summer	114,819	127,460	121,120	143,482	126,450
Roads and Streets - Winter	398,494	293,376	355,927	406,315	428,800
Sidewalks	40,609	35,775	12,178	41,827	20,150
Dock	2,418	258	1,159	4,150	5,150
Surface Drainage	65,075	32,161	80,662	67,827	84,350
Water Services	1,224,035	1,150,399	1,207,537	1,362,189	1,495,500
Sewer Services	205,321	239,860	214,229	340,883	299,450
Waste Water Treatment Plant	219,893	221,031	232,000	232,000	232,000
Waste Management	576,672	494,409	470,301	572,122	725,650
Building Maintenance	233,125	352,788	368,435	394,884	388,400
Waste Diversion	-	-	193,932	255,479	313,000
Total Public Works:	3,562,363	3,318,531	3,735,629	4,332,953	4,599,448
Public Health - Cemetery	-	-	3,265	13,000	13,000
Planning	171,149	400 525	075 750	200.000	202.050
Planning	171,149	196,525	275,753	369,000	363,950
Recreation:					
Recreation Common	202 710	229,745	244 954	220 800	273,437
Programming & Events	303,710 225,552	229,745	241,954 251,385	329,800 255,396	273,437
AMFRC	623,570	596,855	587,526	595,758	645,050
Water Front	57,224	45,495	35,112	595,758	43,925
Pool	18,493	184,627	230,252	211,060	225,200
Green Space	174,145	242,127	265,153	319,215	223,200
Total Recreation:	1,402,694	1,589,965	1,611,382	1,763,061	1,750,212
	1,402,094	1,505,505	1,011,302	1,703,001	1,7 30,212
OTAL EXPENDITURES:	7,380,818	7,452,314	8,060,145	9,102,410	9,456,266
	7,000,010	7,402,014	0,000,140	3,102,410	3,400,200
IET OPERATING SURPLUS	1,187,357	1,185,724	821,444	49,940	62,664
ION OPERATING EXPENSES:	.,,	.,	021,111	10,010	01,00
Transfer To:					
Administration Equipment	(9,377)	64,377	25,000	25,000	
Protective Services Equipment	(22,775)	65,000	50,000	50,000	
Public Works Equipment	(,	50,000	50,000	50,000	
Recreation Equipment		100,000	25,000	25,000	
Public Works Capital		130,000			
Recreation Capital		60,000			
Facility Reserve	100,000	350,000	231,208	231,208	250,000
Future Land Development	20,000	75,000	,0	,0	9,300
Green Initiatives	30,000	35,275	65,153		0,000
Transfer from:					
From General Surplus Reserve			(192,836)	(192,836)	(200,000
Total Reserve Transfers		929,652	253,525	188,372	59,300
IET SURPLUS/DEFICIT	1,187,357	256,072	567,919	(138,432)	3,364

GENERAL MUNICIPAL	2020 Actual	2021 Actual	2022 YTD	2023 Provisional	2023 2nd Reading
GENERAL MUNICIPAL REVENUES					
REVENUES: GENERAL TAXATION					
Property Taxes - Residential	1,088,265	1,119,233	1,209,961	1,234,841	1,278,635
Property Taxes - Non-Residential	1,122,570	1,115,590	1,165,112	1,174,433	1,236,711
TOTAL GENERAL TAXATION REVENUE	2,210,835	2,234,823	2,375,073	2,409,274	2,515,346
REVENUES: GRANTS IN LIEU OF TAXES					
Federal Grants in Lieu - Residential	27,663	27,697	29,383	29,618	30,702
Territorial Grants in Lieu - Residential	10,921	13,589	15,580	15,705	16,279
Federal Grants in Lieu - Non-Residential	159,215	159,215	166,847	168,182	174,061
Territorial Grants in Lieu - Non-Residential	410,511	416,170	433,295	436,761	460,316
Tr'ondek Hwech'in Grants In Lieu	395,045	394,609	429,034	432,466	464,625
TOTAL GRANTS IN LIEU REVENUES	1,003,355	1,011,280	1,074,139	1,082,732	1,145,983
REVENUES: GRANTS					
Comprehensive Municipal Grant	2,387,843	2,512,359	2,550,592	2,570,997	2,570,997
Training Grant	2,590	2,590	2,500	4,000	4,000
Carbon Rebate	12,612	35,275	65,153	65,153	65,153
Covid restart funding	308,420	159,957	-	-	-
TOTAL GRANT REVENUES	2,711,465	2,710,181	2,618,245	2,640,150	2,640,150
REVENUES: PENALTIES & INTEREST					
Penalties & Interest - Property Taxes	5,895	14,926	15,310	10,000	10,000
Penalties & Interest - Water & Sewer		8,991	13,632	6,000	6,000
Administration Fee - Tax Liens		-	-	600	600
TOTAL PENALTIES & INTEREST REVENUE	5,895	23,917	28,942	16,600	16,600
REVENUE: OTHER REVENUE					
Bank Interest					6,000
Interest on General Account and Investments	64,746	23,976	45,290	38,708	45,000
Less Interest Transferred to Reserves	(59,922)	(22,773)	(41,763)	(17,500)	(40,000)
Bad Debt Recovery/NSF charges		80	-	1,000	1,000
Miscellaneous Revenue	10	22,351	7,244	10,000	-
WCB Choice Reward Program		6,000	-	6,000	-
TOTAL OTHER REVENUE:	4,834	29,634	10,771	38,208	12,000
1 Includes estimate on vacant residential land tax levy	1				
<ul> <li>2 4.49% increase in residential and 4.32% increase in</li> </ul>					
REVENUE: SALE OF SERVICES					
Business Licence	40,024	34,099	40,838	40,000	40,000
Intermunicipal Business Licence	85	4,457	2,487	1,500	1,500
Certificate and Searches	1,295	1,473	2,550	1,475	1,475
Building Lease/Rental Income	59,110	116,125	84,077	74,855	85,071
TOTAL SALE OF SERVICES REVENUE	100,514	156,154	129,952	117,830	128,046
TOTAL GENERAL MUNICIPAL REVENUE	6,036,898	6,165,989	6,237,122	6,304,794	6,458,125

GE	NERAL MUNICIPAL	2020 Actual	2021 Actual	2022 YTD	2023 Provisional	2023 2nd Reading
EX	PENDITURES: MAYOR AND COUNCIL					
-//	Wages & Honoraria - Mayor/Council	54,267	60,712	67,680	78,221	70,000
	Benefits - Mayor/Council	2,609	3,057	3,778	11,733	4,200
	Employee Wages - Council Services Admin.	50,782	47,977	50,056	43,231	51,307
	Employee Benefits - Council Services Admin.	8,008	7,234	7,819	6,485	7,696
	Membership	24,454	26,750	26,606	30,000	27,000
	Training/Conferences - Mayor and Council	24,404	5,015	4,728	5,000	5,000
	Travel - Accommodation and Meals	323	3,010	3,252	5,000	11,500
	Travel - Transportation	020	5,057	1,664	7,500	9,000
	Special events/sponsorship	1,373	1,113	2,634	2,000	6,000
	Non Capital Equipment/Office Furniture	1,479	308	1,500	1,500	1,500
то	TAL MAYOR AND COUNCIL EXPENSES	143,295	157,223	169,717	190,670	193,204
		140,200	107,220	100,111	100,010	100,20
EX	PENDITURES: ELECTIONS/REFERENDUMS					
	Election costs		8,370	8,492	-	
TO	TAL ELECTIONS/REFERENDUMS EXPENSES	-	8,370	8,492	-	
EX	 PENDITURES: GRANTS/SUBSIDY					
	Homeowner Senior Tax Grants	19,680	24.964	28.330	29,000	21,248
	Development Incentive Grant	17,787	25,730	29,220	51,839	64,610
	Water and Sewer - Senior Discount	60,030	51,173	54,357	55,000	43,665
	Community Grants	26,147	40,465	16,250	30,000	30,000
	Dawson Ski Hill Grants	5,631	8,131	5,871	6,000	6,000
	KDO Funding	35,000	35,000	35,000	35,000	35,000
то	TAL GRANTS/SUBSIDY EXPENSES	164,275	185,463	169,028	206,839	200,523
	Reduction of 25% in seniors grant		,	,		
	Reduction of 25% in seniors grant for last 3 quarter: PENDITURES: ADMINISTRATION		504.040	500.000	507.545	
	Wages - Administration	399,769	501,646	532,068	507,515	555,000
	Benefits - Administration	112,220	100,182	117,544	76,127	83,250
	Professional Fees	80,456	24,294	1,331	2,000	2,000
	Audit	22,000	22,000	22,000	22,000	22,000
	Legal	91,540	64,798	65,543	100,000	100,000
	Human Resource	5,805	14,329	14,732	15,000	15,000
	Membership/Conference	250	290	1,295	2,500	2,500
	Training	5,376	2,792	4,760	5,000	7,000
	Travel - Accommodation and Meals	718	1,014	1,731	6,000	6,000
	Travel - Transportation	5,049	2,526	2,452	10,000	10,000
	Promotional Material/Hosting Events	2,219	1,960	7,479	3,000	3,000
	Subscriptions & Publications	3,812	3,890	-	2,000	2,000
	Postage ALL DEPTS	15,114	8,691	13,596	13,500	13,50
	Freight	1,555	1,583	1,219	2,000	2,000
	Supplies - Office ALL DEPTS	15,430	28,143	19,587	30,000	30,000
	Non Capital Equipment	16,446	1,994	3,202	4,000	4,000
	Photocopier Expense - ALL DEPTS	7,962	8,800	12,220	9,000	9,000
						45 00/
	Building Repairs and Maintenance	6,739	34,021	15,449	15,000	
	Building Repairs and Maintenance Electrical	13,559	11,307	11,022	19,500	19,500
	Building Repairs and Maintenance Electrical Heating	13,559 17,330	11,307 15,825	11,022 21,995	19,500 27,000	19,500 27,000
	Building Repairs and Maintenance Electrical Heating Insurance - ALL DEPTS	13,559 17,330 222,318	11,307 15,825 267,765	11,022	19,500 27,000 265,315	19,500 27,000 308,544
	Building Repairs and Maintenance Electrical Heating Insurance - ALL DEPTS Telephone and Fax	13,559 17,330 222,318 31,092	11,307 15,825 267,765 31,190	11,022 21,995 266,914 28,059	19,500 27,000 265,315 33,000	19,500 27,000 308,544 33,000
	Building Repairs and Maintenance Electrical Heating Insurance - ALL DEPTS	13,559 17,330 222,318	11,307 15,825 267,765	11,022 21,995 266,914 28,059 3,554	19,500 27,000 265,315 33,000 8,100	19,500 27,000 308,544 33,000
	Building Repairs and Maintenance Electrical Heating Insurance - ALL DEPTS Telephone and Fax	13,559 17,330 222,318 31,092	11,307 15,825 267,765 31,190	11,022 21,995 266,914 28,059	19,500 27,000 265,315 33,000 8,100 3,360	19,500 27,000 308,544 33,000 8,100 3,360
	Building Repairs and Maintenance Electrical Heating Insurance - ALL DEPTS Telephone and Fax Bank Charges	13,559 17,330 222,318 31,092 8,217	11,307 15,825 267,765 31,190 3,903	11,022 21,995 266,914 28,059 3,554	19,500 27,000 265,315 33,000 8,100	19,500 27,000 308,544 33,000 8,100 3,360
	Building Repairs and Maintenance Electrical Heating Insurance - ALL DEPTS Telephone and Fax Bank Charges Payroll Fees	13,559 17,330 222,318 31,092 8,217 1,037	11,307 15,825 267,765 31,190 3,903 4,420	11,022 21,995 266,914 28,059 3,554 5,498	19,500 27,000 265,315 33,000 8,100 3,360	19,500 27,000 308,544 33,000 8,100 3,360 4,790
	Building Repairs and Maintenance Electrical Heating Insurance - ALL DEPTS Telephone and Fax Bank Charges Payroll Fees Bad Debt Expense	13,559 17,330 222,318 31,092 8,217 1,037 600	11,307 15,825 267,765 31,190 3,903 4,420 500	11,022 21,995 266,914 28,059 3,554 5,498 65	19,500 27,000 265,315 33,000 8,100 3,360 4,796	19,500 27,000 308,544 33,000 8,100 3,360 4,796 38,500
	Building Repairs and Maintenance Electrical Heating Insurance - ALL DEPTS Telephone and Fax Bank Charges Payroll Fees Bad Debt Expense Assessment Fees	13,559 17,330 222,318 31,092 8,217 1,037 600	11,307 15,825 267,765 31,190 3,903 4,420 500	11,022 21,995 266,914 28,059 3,554 5,498 65 40,318	19,500 27,000 265,315 33,000 8,100 3,360 4,796 38,500	15,000 19,500 27,000 308,544 33,000 8,100 3,360 4,796 38,500 200 1,000 <b>1,325,250</b>

3

GE	NERAL MUNICIPAL	2020 Actual	2021 Actual	2022 YTD	2023 Provisional	2023 2nd Reading
EX	PENDITURES: OTHER PROPERTY EXPENSES					
	Repairs and Maintenance - 8th Residence	2,531	1,911	679	7,000	7,000
	Repairs and Maintenance - 6th Ave. Rental	3,329	757	523	5,000	5,000
	Property Lease /staff housing			8,709	9,600	12,100
TO	TAL OTHER PROPERTY EXPENSES	5,860	2,668	9,911	21,600	24,100
EX	 PENDITURES: COMPUTER INFORMATION SYSTE	MS				
	Accounting System Support Plan	19,560	27,918	23,389	30,000	30,000
	Network Workstation Support Plan & Updates	67,062	56,214	42,033	45,000	45,000
	Network Software and Accessories	6,012	30,760	18,176	25,000	25,000
	Repairs, Maintenance & Non Capital Replacement	845	697	7,929	4,000	4,000
τO	TAL COMPUTER IT EXPENSES	93,479	115,589	91,527	104,000	104,000
EX	PENDITURES: COMMUNICATIONS					
	Communications - Wages		-	29,338	41,718	-
	Communications - Benefits		-	4,408	6,258	-
	Communications - Advertising ALL DEPTS		22,403	26,369	18,200	18,200
	Supplies		-	-	5,000	-
	Licence Fees	2,513	1,993	1,963	2,500	2,500
	Contracted Services	5,995	145	5,995	9,000	9,000
то	TAL COMMUNICATIONS EXPENSES	8,508	24,541	68,073	82,676	29,700
EX	│ PENDITURES: MUNICIPAL HEALTH & SAFETY PR	OGRAM				
	Wages - Safety	9,881	4,818	5,901	3,927	3,927
	Benefits - Safety	830	672	724	550	550
TO	TAL MUNICIPAL HEALTH & SAFETY EXPENSES	10,711	5,490	6,625	4,477	4,477
то	TAL GENERAL MUNICIPAL EXPENSES	1,550,300	1,695,139	1,737,836	1,835,675	1,881,253
	I	6,036,898	6,165,989	6,237,122	6,304,794	6,458,125
TO	TAL GENERAL MUNICIPALITY EXPENSES:	1,550,300	1,695,139	1,737,836	1,835,675	1,881,253
NE	T GENERAL MUNICIPALITY	4,486,598	4,470,850	4,499,286	4,469,119	4,576,872
	DEPARTMENTAL WAGES AND BENEFITS	579,576	671,087	761,441	726,049	716,927

CABLE	2020 Actual	2021 Actual	2022 YTD	2023 Provisional	2023 2nd Reading
REVENUES - CABLE:					
Cable Television:					
Analog Basic	143,521	143,020	161,566	160,000	184,218
Digital Basic	54,566	56,356	44,644	44,000	53,329
Packages	4,441	13,431	13,573	12,000	15,304
New Installations/Reconnects	135	2,288	2,080	2,000	2,345
Fibre Optic Rental	4,440	4,440	4,070	3,400	4,589
Estimated loss of customer base					(2,500)
TOTAL REVENUE - CABLE:	208,392	221,460	225,933	221,400	257,284
EXPENDITURES - CABLE:					
Wages	19,864	27,024	26,069	25,031	27,000
Benefits	3,271	3,858	4,054	3,755	4,050
Advertising/Analog Channel Guide	3,780	6,920	9,431	7,500	2,358
Supplies - Office	28	1,586	811	2,500	2,500
Non-capital Equipment/Office Furniture	5,040	-	-	2,000	2,000
Tower/Equipment Repairs and Mtnce.	3,005	2,276	7,565	2,000	7,000
Electrical	12,726	12,776	11,664	13,000	13,000
Telephone and Fax	2,181	2,083	2,270	2,200	2,200
Contracted Services	54,745	37,120	37,760	40,000	40,000
Supplies - Operating	4,203		1,314	2,000	2,000
Cable Pole Rental/Site Lease	33,064	34,953	36,720	35,000	35,000
Television Stations	109,484	92,550	116,730	105,000	120,000
TOTAL EXPENDITURES - CABLE:	251,391	221,146	254,388	239,985	257,108
TOTAL CABLE REVENUES:	208,392	221,460	225,933	221,400	257,284
TOTAL CABLE EXPENSES:	251,391	221,146	254,388	239,985	257,108
NET CABLE EXPENSES	(42,999)		(28,455)		177
NET CABLE EXPENSES	(42,999)	514	(20,455)	(10,505)	177
1 17% increase/no senior's discounts					
2 Program (Analog) insert terminated at end	l of March				
CEMETERY	2020 Actual	2021 Actual	2022 YTD	2023 Provisional	2023 1st Reading
REVENUE - CEMETERY PLOTS:					
Sale of Cemetery Plots	2,723	2,400	4,300	4,300	4,300
TOTAL CEMETERY REVENUE:	2,723	2,400	4,300 <b>4,300</b>	4,300	4,300
ICIAL CEMETERT REVENUE.	2,123	2,400	4,300	4,300	4,300
 EXPENDITURES - CEMETERY PLOTS:					
Contracted Services			3,265	8,000	8,000
Landscaping		-	5,205	5,000	5,000
TOTAL CEMETERY EXPENSE:	-	-	3,265	13,000	13,000
	-	-	0,200	10,000	15,000
TOTAL CEMETERY REVENUES:	2,723	2,400	4,300	4,300	4,300
TOTAL CEMETERY EXPENSES:	2,123	2,400	3,265	13,000	13,000
IVIAL ULINILILINI LAFENGEG.	-	-	5,205	13,000	13,000

2,723

2,400

1,035

(8,700)

(8,700)

NET CEMETERY EXPENSES

PLANNING & DEVELOPMENT:	2020 Actual	2021 Actual	2022 YTD	2023 Provisional	2023 2nd Reading
REVENUES - PLANNING:					
Development Permits	21,231	12,605	2,796	10,000	10,000
Subdivision Development Fees	-	210	420	5,000	5,000
Land Sales	840	-	-	60,000	60,000
Cash in Lieu (parking)		58,900	9,300	20,000	9,300
Transfer in from Reserves (Heritage)			10,000	-	10,000
TOTAL REVENUE - PLANNING:	22,071	71,715	22,516	95,000	94,300
EXPENDITURES - PLANNING:					
Wages - Planning	109,616	127,334	194,643	190,000	203,000
Benefits - Planning	22,525	17,306	28,639	28,500	30,450
Honoraria	10,400	8,400	9,969	12,000	12,000
Legal	17,501	1,690	26,029	50,000	30,000
Training	250	1,007	5,166	6,000	6,000
Travel - Accommodation and Meals	-	-	-	3,000	3,000
Travel - Transportation	-	-	-	4,000	4,000
Subscriptions & Publications		-	143	500	500
Non Capital Equipment/Office Furniture	1,066	718	-	3,000	3,000
Downtown Revitalization	-	-	10,600	30,000	30,000
Heritage Incentive			-	10,000	10,000
Contracted services	525	717	564	2,000	2,000
Survey and Title Costs	9,266	39,353	-	30,000	30,000
TOTAL EXPENDITURES - PLANNING:	171,149	196,525	275,753	369,000	363,950
TOTAL PLANNING REVENUES:	22,071	71,715	22,516	95,000	94,300
TOTAL PLANNING EXPENSES:	171,149	196,525	275,753	369,000	363,950
NET PLANNING EXPENSES	(149,078)		(253,237)	(274,000)	(269,650)

1

1 To be transferred to Reserve/revenue neutral

	2020 Actual	2021 Actual	2022 YTD	2023 Provisional	2023 2nd Reading
PROTECTIVE SERVICES					
REVENUES - FIRE PROTECTION					
Fire Alarm Monitoring	20,235	14,380	13,150	9,955	9,955
Inspection Services	20,200		-	2,000	2,000
Fire & Alarm Response	3,000		9,500	5,000	5,000
Miscellaneous Protective Services	465	6,000	8,000	5,000	15,000
CMG - Fire Suppression	50,000	50,000	50,000	50,000	50,000
TOTAL FIRE PROTECTION REVENUES	73,700	71,380	<b>80,650</b>	71,955	81,955
EXPENSES - FIRE PROTECTION					
	96 504	01 112	104 196	06 000	100.000
Wages - Fire Protection	86,594 46,509	81,143 29,192	104,186 12,099	86,233 12,935	109,000 16,350
Benefits - Fire Protection		,		,	
Fire Fighter Call Outs	31,065	35,760	24,655	35,000	30,000
Benefits - Fire Fighter WCB	6,937	18,509	25,868	24,000	24,000
Professional Fees (medical fees)	1,800	522	234	2,000	2,000
Membership/Conference	150	150	590	1,000	1,000
Training/Certificates	29,850	40,502	25,584	35,000	35,000
Travel - Accommodation and Meals	2,238	5,582	1,170	6,000	6,000
Travel - Transportation	628	211	-	5,000	5,000
Promotional Material	(1,159)	5,085	3,044	10,000	2,000
Special Events			2,984		8,000
Subscriptions & Publications		236	765	2,000	2,000
Freight		1,462	2,453	2,000	5,000
Non Capital Equipment	791	2,332	5,159	8,000	8,000
Building Repairs and Maintenance	596	3,184	1,859	4,000	4,000
Electrical	6,065	5,492	5,381	6,500	6,500
Cable TV	783	no longer in us			-
Heating	7,427	6,967	8,666	9,750	9,750
Insurance (FF additional)	5,083	4,262	4,716	5,000	5,000
Janitorial - Fire Hall	153	no longer in us			-
Telephone and Fax	7,587	7,613	5,641	6,500	6,500
Contracted Services	17,352	22,388	14,155	25,000	42,000
Supplies - Operating and safety	13,562	16,637	28,630	20,000	30,000
Supplies - Specialty Clothing/other	23,357	11,337	15,292	30,000	20,000
Smoke/CO Detector Campaign	221	323	-	5,000	5,000
Training facility		-	-	5,000	5,000
Vehicle Fuel	2,917	2,586	3,795	4,500	4,500
Vehicle Repairs and Maintenance	824	1,902	993	2,500	2,500
Heavy Equipment Fuel	765	873	1,426	1,500	1,500
Heavy Equipment Repairs and Maintenance	393	2,585	280	7,500	7,500
Equipment Lease	1,345	1,263	248	-	-
TOTAL FIRE PROTECTION EXPENSES	298,767	310,706	299,873	361,918	403,100
NET FIRE PROTECTION EXPENSES	(225,067)	(239,326)	(219,223)	(289,963)	(321,145)
1 Grant for 125 year Event; MOU with EMS					
2 Additonal event for 125th; funded by grant applic	cation				
REVENUES - EMERGENCY MEASURES:					
Service Fees			1,184	_	
TOTAL EMERGENCY MEASURES REVENUES			1,184	-	
			1,101		

1,2

				2023	2023 2nd
	2020 Actual	2021 Actual	2022 YTD	Provisional	Reading
 EXPENSES - EMERGENCY MEASURES:					
Wages - EMO	18,294	17,943	20,690	18,108	21,000
Benefits - EMO	2,860	2,573	2,832	2,716	3,150
Travel - Accommodation and Meals	2,000	2,575	2,052	2,710	5,150
Promotional Material/Special Events	2,777	-	-	-	
Supplies (includes Infosat communication)	177	861	- 1,185	- 1,948	1,94
					-
Non Capital Equipment	428	924	755	1,000	1,000
Safety Kits and Supplies	254	-	-	2,000	2,000
Vehicle Repairs and Maintenance	04.040	00.004	05 (00	05 770	00.000
TOTAL EMERGENCY MEASURES EXPENSES	24,816	22,301	25,462	25,772	29,098
U BYLAW ENFORCEMENT					
REVENUES - BYLAW ENFORCEMENT					
Bylaw Revenue			2,751	3,000	3,000
Animal Control Fees	1.435	3.025	1.850	3.000	3.000
TOTAL BYLAW ENFORCEMENT REVENUES	1,435	3,025	7,601	6,000	6,000
	.,	0,020	.,	0,000	0,000
EXPENSES - BYLAW ENFORCEMENT:					
Wages - Bylaw	75,698	73,332	77,626	73,996	81,000
Benefits - Bylaw	20,991	1,919	11,963	11,099	12,150
Legal Fees	-	-	-	40,000	30,000
Training		473	3,399	4,000	4,000
Travel - Accommodation and Meals	1,794	96	1,782	2,250	2,250
Travel - Transportation		-	1,309	1,750	1,750
Educational Material/Special Events		6	28	3,750	3,750
Freight		-	-	300	300
Non Capital Equipment		126	-	500	500
Contracted Services	45	4,059	195	2,000	2,000
Animal Control - Humane Society	18,250	14,600	14,694	14,600	14,600
Operating Supplies/Signs/Animal control	60	605	1,445	3,000	3,000
Specialty Clothing	1,682	338	787	1,000	1,000
Vehicle Fuel	645	1,505	1,418	1,800	1,800
Vehicle Repairs and Maintenance	173	942	1,911	1,000	1,000
TOTAL BYLAW ENFORCEMENT EXPENDITURES:	119,338	98,001	116,557	161,045	159,100
NET BYLAW ENFORCEMENT EXPENDITURES	(117,903)	(94,976)	(108,956)	(155,045)	(153,100
TOTAL PROTECTIVE SERVICES REVENUES:	75,135	74,405	88,251	77,955	87,95
TOTAL PROTECTIVE SERVICES EXPENSES:	442,921	431,008	441,892	548,735	591,298
NET PROTECTIVE SERVICES EXPENSES	(367,786)	(356,603)	(353,641)	(470,780)	(503,343
DEPARTMENTAL WAGES AND BENEFITS	248,086	203,529	226,564	202,371	239,50

PUBLIC WORKS	2020 Actual	2021 Actual	2022 YTD	2023 Provisional	2023 2nd Reading
 REVENUE - PUBLIC WORKS:					
WATER SERVICE REVENUE:					
Water Utility Fee	826,416	829,871	835,087	853,740	898,115
Bulk Water Sales - Fill Station	14,575	16,099	19,014	18,000	20,250
Water Delivery	61,266	60,213	64,422	67,320	74,109
Disconnect/Reconnect Water Services	8,970	8,690	12,190	9,000	9,585
TOTAL WATER SERVICE REVENUE:	911.227	914,873	930,713	948,060	1,002,059
	511,227	514,010	500,710	340,000	1,002,003
SEWER SERVICE REVENUE:					
Sewer Utility Fee	618,932	622,012	624,559	638,520	679,948
TOTAL SEWER SERVICE REVENUE:	618,932	622,012	624,559	638,520	679,948
		•==,• · =	0,000	,	010,010
WASTE MANAGEMENT REVENUE:					
Waste Management Fees	244,402	256,307	259,273	264,180	270,884
YG Funding for Waste Management	75,000	75,000	75,000	75,000	75,000
Ground Water Monitoring	35,000	32,589	32,589	35,000	35,000
Tipping Fees	-		-	20,000	50,000
YG Funding for Recycling Depot			38,556	42,840	42,840
Recycling Revenue (Raven Recycling)			18,201	50,000	50,000
TOTAL WASTE MANAGEMENT REVENUE:	354,402	363,896	423,619	487,020	523,724
New Installation Fee - Labour	37,330	39,850	28,745	45,000	45,000
Sale of Gravel	(1,622)	1,430	2,143	1,500	1,500
New Installation Fee - Sale of Inventory	(1,022)	3,740	25,727	35,000	35,000
Load Capacity	37,505	1,550	10,850	20,000	20,000
Grant - Training	5,430	5,154	2,940	5,000	5,000
Lease Income - Dock	0,100	0,101			5,000
	78,643	51,724	70,405	106,500	111,500
TOTAL REVENUE - PUBLIC WORKS: 1 General 6.5% increase /Vacant land waste in	1,963,204	1,952,505	2,049,296	2,180,100	2,317,231
I General 0.5% increase /vacant land waste in	crease/noter roor	in charge increas	5		
EXPENDITURES - PUBLIC WORKS:					
COMMON:					
Wages - PW Common	179,438	136,844	142,070	183,870	148,000
Benefits - PW Common	69,552	17,732	26,331	27,580	22,200
Professional Fees	3,774	-	105	1,000	1,000
Membership/Conference		4		0.000	0.000
	-	177	6	3,000	3,000
Iraining	9,534			3,000 8,000	3,000 8,000
Training Travel - Accommodation and Meals	9,534 4,114	177 7,180 1,365	6 9,596 486	3,000 8,000 5,000	3,000 8,000 5,000
		7,180	9,596	8,000	8,000
Travel - Accommodation and Meals Travel - Transportation	4,114	7,180	9,596 486	8,000 5,000	8,000 5,000
Travel - Accommodation and Meals	4,114 259	7,180 1,365 -	9,596 486	8,000 5,000 2,000	8,000 5,000 2,000
Travel - Accommodation and Meals Travel - Transportation Promotional Material/Special Events	4,114 259	7,180 1,365 - 283	9,596 486 105	8,000 5,000 2,000 500	8,000 5,000 2,000 500
Travel - Accommodation and Meals         Travel - Transportation         Promotional Material/Special Events         Subscriptions & Publications	4,114 259 1,274	7,180 1,365 - 283 143	9,596 486 105 - 362	8,000 5,000 2,000 500 500	8,000 5,000 2,000 500 500
Travel - Accommodation and Meals         Travel - Transportation         Promotional Material/Special Events         Subscriptions & Publications         Freight	4,114 259 1,274 3,247	7,180 1,365 - 283 143 3,657	9,596 486 105 - 362 14,136	8,000 5,000 2,000 500 500 2,000	8,000 5,000 2,000 500 500 2,000
Travel - Accommodation and Meals         Travel - Transportation         Promotional Material/Special Events         Subscriptions & Publications         Freight         Non Capital Equipment	4,114 259 1,274 3,247 4,648	7,180 1,365 - 283 143 3,657 2,873	9,596 486 105 - 362 14,136 13,202	8,000 5,000 2,000 500 500 2,000 15,000	8,000 5,000 2,000 500 500 2,000 15,000
Travel - Accommodation and Meals         Travel - Transportation         Promotional Material/Special Events         Subscriptions & Publications         Freight         Non Capital Equipment         Photocopier Expense (lease)	4,114 259 1,274 3,247 4,648 2,877	7,180 1,365 - 283 143 3,657 2,873 1,394	9,596 486 105 - 362 14,136 13,202 1,388	8,000 5,000 2,000 500 2,000 15,000 1,395	8,000 5,000 2,000 500 2,000 15,000 1,395
Travel - Accommodation and Meals         Travel - Transportation         Promotional Material/Special Events         Subscriptions & Publications         Freight         Non Capital Equipment         Photocopier Expense (lease)         Building Repairs and Maintenance	4,114 259 1,274 3,247 4,648 2,877 5,087	7,180 1,365 - 283 143 3,657 2,873 1,394 15,748	9,596 486 105 - 362 14,136 13,202 1,388 13,768	8,000 5,000 2,000 500 2,000 15,000 1,395 10,000	8,000 5,000 2,000 500 2,000 15,000 1,395 10,000
Travel - Accommodation and Meals         Travel - Transportation         Promotional Material/Special Events         Subscriptions & Publications         Freight         Non Capital Equipment         Photocopier Expense (lease)         Building Repairs and Maintenance         Electrical	4,114 259 1,274 3,247 4,648 2,877 5,087 6,791	7,180 1,365 - 283 143 3,657 2,873 1,394 15,748 6,367	9,596 486 105 - 362 14,136 13,202 1,388 13,768 7,032	8,000 5,000 2,000 500 2,000 15,000 1,395 10,000 8,450	8,000 5,000 2,000 500 2,000 15,000 1,395 10,000 8,450
Travel - Accommodation and Meals         Travel - Transportation         Promotional Material/Special Events         Subscriptions & Publications         Freight         Non Capital Equipment         Photocopier Expense (lease)         Building Repairs and Maintenance         Electrical         Heating	4,114 259 1,274 3,247 4,648 2,877 5,087 6,791 16,659	7,180 1,365 - 283 143 3,657 2,873 1,394 15,748 6,367 13,646	9,596 486 105 - 362 14,136 13,202 1,388 13,768 7,032 25,582	8,000 5,000 2,000 500 2,000 15,000 1,395 10,000 8,450 22,500	8,000 5,000 2,000 500 2,000 15,000 1,395 10,000 8,450 22,500
Travel - Accommodation and Meals         Travel - Transportation         Promotional Material/Special Events         Subscriptions & Publications         Freight         Non Capital Equipment         Photocopier Expense (lease)         Building Repairs and Maintenance         Electrical         Heating         Telephone and Fax	4,114 259 1,274 3,247 4,648 2,877 5,087 6,791 16,659 17,579	7,180 1,365 - 283 143 3,657 2,873 1,394 15,748 6,367 13,646 16,957	9,596 486 105 - 362 14,136 13,202 1,388 13,768 7,032 25,582 14,291	8,000 5,000 2,000 500 2,000 15,000 1,395 10,000 8,450 22,500 15,000	8,000 5,000 2,000 500 2,000 15,000 1,395 10,000 8,450 22,500 15,000
Travel - Accommodation and Meals         Travel - Transportation         Promotional Material/Special Events         Subscriptions & Publications         Freight         Non Capital Equipment         Photocopier Expense (lease)         Building Repairs and Maintenance         Electrical         Heating         Telephone and Fax         Contract Services - Common	4,114 259 1,274 3,247 4,648 2,877 5,087 6,791 16,659 17,579 11,053	7,180 1,365 - 283 143 3,657 2,873 1,394 15,748 6,367 13,646 16,957 9,165	9,596 486 105 - 362 14,136 13,202 1,388 13,768 7,032 25,582 14,291 3,333	8,000 5,000 2,000 500 2,000 15,000 1,395 10,000 8,450 22,500 15,000 5,000	8,000 5,000 2,000 500 2,000 15,000 1,395 10,000 8,450 22,500 15,000 5,000
Travel - Accommodation and Meals         Travel - Transportation         Promotional Material/Special Events         Subscriptions & Publications         Freight         Non Capital Equipment         Photocopier Expense (lease)         Building Repairs and Maintenance         Electrical         Heating         Telephone and Fax         Contract Services - Common         Supplies - Common Operating	4,114 259 1,274 3,247 4,648 2,877 5,087 6,791 16,659 17,579 11,053 15,806	7,180 1,365 - 283 143 3,657 2,873 1,394 15,748 6,367 13,646 16,957 9,165 9,165	9,596 486 105 - 362 14,136 13,202 1,388 13,768 7,032 25,582 14,291 3,333 12,664	8,000 5,000 2,000 500 2,000 15,000 1,395 10,000 8,450 22,500 15,000 5,000 10,000	8,000 5,000 2,000 500 2,000 15,000 1,395 10,000 8,450 22,500 15,000 5,000 20,000
Travel - Accommodation and Meals         Travel - Transportation         Promotional Material/Special Events         Subscriptions & Publications         Freight         Non Capital Equipment         Photocopier Expense (lease)         Building Repairs and Maintenance         Electrical         Heating         Telephone and Fax         Contract Services - Common         Supplies - Common Operating         Supplies - Safety	4,114 259 1,274 3,247 4,648 2,877 5,087 6,791 16,659 17,579 11,053 15,806 15,572	7,180 1,365 - 283 143 3,657 2,873 1,394 15,748 6,367 13,646 16,957 9,165 9,165 17,176	9,596 486 105 - 362 14,136 13,202 1,388 13,768 7,032 25,582 14,291 3,333 12,664 18,512	8,000 5,000 2,000 500 2,000 15,000 1,395 10,000 8,450 22,500 15,000 5,000 10,000	8,000 5,000 2,000 500 2,000 15,000 1,395 10,000 8,450 22,500 15,000 5,000 20,000 15,000

	2023					
PUBLIC WORKS	2020 Actual	2021 Actual	2022 YTD	Provisional	2023 2nd Reading	
			-		<b>3</b>	
Heavy Equipment R&M	18,318	27,960	74,683	75,000	75,000	
Mosquito Control	16,262	16,570	17,482	18,000	18,000	
New Installation Costs	37,853	no longer us	ed			
TOTAL COMMON EXPENDITURES:	481,902	371,015	478,149	511,795	480,545	
	401,302	0/1,010	470,140	011,700	400,040	
ROADS AND STREETS - SUMMER:						
Wages - PW Roads Summer	29,306	24,468	12,445	31,289	13,000	
Benefits - PW Roads Summer	3,157	8,165	7,941	4,693	1,950	
Freight	506	-	-	500	500	
Contracted Services	54,290	55,170	71,930	60,000	60,000	
Supplies - Operating	181	526	2,109	1,000	1,000	
Chemicals	5,434	20,397	-	6,000	10,000	
Cold Mix	-, -	-	-	3,000	3,000	
Gravel		410	955	10,000	10,000	
Signs	1,425	12	7,242	7,000	7,000	
Street Lights	20,520	18,312	18,498	20,000	20,000	
TOTAL ROADS AND STREETS - SUMMER:	114,819	127,460	121,120	143,482	126,45	
	,		, -	- , -		
ROADS AND STREETS - WINTER:						
Wages - PW Roads Winter	62,267	66,247	59,514	74,622	62,000	
Benefits - PW Roads Winter	11,767	12,743	13,185	11,193	9,30	
Freight	5,034	317	-	2,500	2,50	
Contracted Services	237,660	179,211	245,568	250,000	250,000	
Supplies	458	17	151	500	500	
3/8 Minus Sand Mix	42,053	16,869	18,190	20,000	20,000	
Winter Chemical	26,880	-	-	28,000	65,000	
Signs		-	949	500	500	
Street Lights	12,375	17,972	18,370	19,000	19,000	
TOTAL ROADS AND STREETS - WINTER	398,494	293,376	355,927	406,315	428,800	
SIDEWALKS:						
Wages - PW Sidewalks	9,531	15,082	10,312	29,849	11,000	
Benefits - PW Sidewalks	2,036	1,651	1,165	4,477	1,650	
Freight	756		-	500	50	
Contracted Services	13,178	-	-	5,000	5,000	
Supplies - Material	15,108	19,042	701	2,000	2,000	
TOTAL SIDEWALKS:	40,609	35,775	12,178	41,827	20,150	
Repair and Maintenance	1,795	108	1,159	2,000	3,000	
Contracted Services	473	-	-	2,000	2,000	
Marine Lease	150	150	-	150	150	
TOTAL FLOATING DOCK:	2,418	258	1,159	4,150	5,150	
SURFACE DRAINAGE:						
Wages - PW Surface Drainage	43,946	19,297	51,546	39,632	54,000	
Benefits - PW Surface Drainage	5,427	2,061	5,725	5,945	8,100	
Freight	161	271	-	500	50	
General Operat-Non Capital Equipment	2,495	461	2,028	2,500	2,50	
Electrical	916	2,009	2,096	2,250	2,25	
Contracted Services	11,908	7,290	15,830	12,000	12,000	
Supplies	222	772	3,437	5,000	5,000	
FOTAL SURFACE DRAINAGE	65,075	32,161	80,662	67,827	84,35	

	Ι			2023	2023 2nd
PUBLIC WORKS	2020 Actual	2021 Actual	2022 YTD	Provisional	Reading
			-		
ENVIRONMENTAL USE AND PROTECTIONS:					
WATER SERVICES:					
Wages - PW Water Services	453,235	404.134	442,441	361.469	460,000
Benefits - PW Water Services	58,607	55,721	54,519	54,220	69,000
Professional Fees	43,129	14,643	1,104	10,000	10,000
Professional Fees - Water Licence	2,354	1,794	5,063	20,000	20,000
Membership/Conference/Certificates	150	446	1,101	4,000	4,000
Training	3,801	9,462	1,197	10,000	10,000
Travel - Accommodation and Meals	1,346	36	2,974	5,000	5,000
Travel - Transportation	795	-	2,974	2,500	2,500
Freight	16,424	17,112	26,077	22,000	22,000
Non Capital Equipment	5,468	5,238	3,921	5,000	5,000
Repairs and Maintenance	42,234	74,376	29,338	75,000	75,000
Electrical	150,033	135,706	142,270	195,000	195,000
Heating	250,768	174,614	210,507	300,000	300,000
Telephone	15,388	14,568	14,581	15,000	15,000
Contract Services	56,805	50,174	38,969	50,000	50,000
Supplies - Operating	16,443	61,537	91,416	90,000	100,000
Supplies - Safety	1,413	2,687	1,927	5,000	5,000
Chemicals	7,281	11,117	7,873	10.000	20,000
Water Sampling/Testing	8,901	8,425	14,027	12,000	12,000
Water Delivery	89,460	108,609	115,258	116,000	116,000
,					
TOTAL WATER SERVICES:	1,224,035	1,150,399	1,207,537	1,362,189	1,495,500
SEWER SERVICES:					
Wages - PW Sewer Services	150,511	184,571	146,574	189,028	153,000
Benefits - PW Sewer Services	18,629	20,444	22,567	28,354	22,950
Membership/Conference/Dues		200	-	1,000	1,000
Training		90	-	5,000	5,000
Travel - Accommodation and Meals		-	-	3,000	3,000
Travel - Transportation		-	-	1,500	1,500
Freight	143	1,434	2,160	1,500	1,500
Non Capital Equipment		16	-	3,000	3,000
Electrical	26,555	23,477	25,063	32,500	32,500
Contracted Services	7,015	2,151	8,127	60,000	60,000
Supplies	2,468	7,448	6,605	8,000	8,000
Supplies - Safety	-	29	3,133	5,000	5,000
Chemicals		-	-	3,000	3,000
TOTAL SEWER SERVICES:	205,321	239,860	214,229	340,883	299,450
WASTE WATER TREATMENT PLANT:					
Wages - PW WWTP	496	no longer in us	se	II	
YG Payment towards Operating WWTP	218,311	221,031	232,000	232,000	232,000
TOTAL WASTE WATER TREATMENT PLANT:	219,893	221,031	232,000	232,000	232,000
	,				,
WASTE MANAGEMENT:					
	143.317	257.960	257,339	204,497	338.000
Wages - PW Waste Management	143,317 17.810	257,960 31,591	257,339	204,497 30,675	338,000
Wages - PW Waste Management Benefits - PW Waste Management	17,810	257,960 31,591	257,339 38,826	30,675	50,700
Wages - PW Waste Management Benefits - PW Waste Management Professional Fees		31,591	38,826	30,675 10,000	50,700 10,000
Benefits - PW Waste Management	17,810			30,675	50,700

				2023 2nd
2020 Actual	2021 Actual	2022 YTD	Provisional	Reading
	200	61	500	500
2 5 5 9		-		40,000
2,556	,		,	7,000
	,		,	11,700
0.005				•
,	,	- / -	,	4,500
,			,	150,000
				1,50
	- ,	,	,	3,000
,	,		,	40,000
				15,000
				15,000
	· –			1,000
,	,		-,	5,250
			20,000	20,00
576,672	494,409	470,301	572,122	725,65
		,		200,000
				30,000
				10,000
				50,00
				3,00
			,	5,00
				10,00
		3,921	5,000	5,00
		193,932	255,479	313,00
005 500	004.004	000.050	047.000	040.00
				316,00
27,535				47,40
		,		25,00
233,125	352,788	368,435	394,884	388,40
1,963,204	1,952,505	2,049,296	2,180,100	2,317,23
				4,599,44
(1,599,159)	(1,366,026)	(1,686,333)	(1,897,374)	(2,282,214
1,492,169	1,583,674	1,801,930	1,858,758	2,018,25
	2,558 2,865 52,029 6,100 899 62,299 145 5,038 225 2,389 16,733 261,340 <b>576,672</b> 205,590 27,535 233,125 233,125 1,963,204 3,562,363 (1,599,159)	209           2,558         9,211           1,783           477           2,865         3,537           52,029         117,315           6,100         633           899         3,888           62,299         34,678           145         8,967           5,038         12,390           225         72           2,389         2,088           16,733         7,249           261,340         no longer requ           576,672         494,409           201         201           205,590         284,821           27,535         40,142           27,535         40,142           27,825         233,125           352,788         1,963,204         1,952,505           3,562,363         3,318,531           (1,599,159)         (1,366,026)	2009         61           209         61           2,558         9,211         923           1,783         676           477         3,164           2,865         3,537         3,762           52,029         117,315         117,580           6,100         633         1,832           899         3,888         2,229           62,299         34,678         871           145         8,967         15,800           5,038         12,390         12,098           225         72         407           2,389         2,088         6,980           16,733         7,249         4,763           261,340         no longer required           576,672         494,409         470,301           4         144,429         19,194           3,953         6,127           4         1,094           12,410         2,804           3,921         193,932           205,590         284,821         302,858           27,535         40,142         42,949           27,535         40,142         42,949           27,535	200         61         500           2,558         9,211         923         40,000           1,783         676         7,000           477         3,164         11,700           2,865         3,537         3,762         4,500           52,029         117,315         117,580         150,000           6,100         633         1,832         1,500           899         3,888         2,229         3,000           62,299         34,678         871         40,000           145         8,967         15,800         15,000           5,038         12,390         12,098         15,000           225         72         407         1,000           2,389         2,088         6,980         5,250           16,733         7,249         4,763         20,000           261,340         no longer required         576,672         494,409         470,301         572,122

RECREATION:	2020 Actual	2021 Actual	2022 YTD	2023 Provisional	2023 2nd Reading
REVENUE - RECREATION COMMON					
Lotteries - Yukon	32,459	39,156	43,051	43,051	43,051
Equipment Rental	973	2,523	5,941	5,000	6,000
Misc Revenue (includes misc grant)	5,280	5,580	5,772	5,000	7,500
Sponsored Initiatives		7,500	7,500	10,000	7,500
TOTAL REVENUES-RECREATION COMMON	38,712	54,759	62,264	63,051	64,051
EXPENDITURES - COMMON SERVICES:					
Wages - Recreation	188,903	150,697	112,588	172,142	118,000
Benefits - Recreation	20,172	5,276	21,433	25,821	17,700
Professional Fees	8,032	2,374	2,000	4,750	8,000
Training	5,609	4,875	4,848	6,175	5,000
Travel - Accommodation and Meals	-,	2,282	720	2,850	3,000
Travel - Transportation		_,	-	1,900	3,000
Freight	31	3,543	13,697	13,000	13,000
Non Capital Equipment/Office Furniture	3,073	3,400	4,069	2,375	4,000
Photocopier Expense (lease)	465	1,780	1,998	2,136	2,136
Telephone and Fax	8,603	5,311	9,780	8,900	10,000
Bank Service Charges/Debit Machine	2,936	6,105	6,135	5,800	6,300
Contracted Services	4,236	3,036	15,302	10,000	10,000
Supplies - Safety	14,396	11,271	6,472	7,125	6,000
Lottery Grants	32,459	20,650	18,606	43,051	43,051
Vehicle Fuel	9,296	4,581	7,285	7,125	7,250
Vehicle Repairs and Maintenance	5,499	2,564	7,399	6,650	7,000
Sponsored Initiatives		2,000	9,622	10,000	10,000
TOTAL REC. COMMON/CENTER EXPENSES:	303,710	229,745	241,954	329,800	273,437
REVENUE - PROGRAMS AND EVENTS					
YLAP Grant/Youth Activity Grant	5,250	15,900	13,000	12,500	12,500
Programs - Under 14 yrs of age	11,832	27,743	-		,
Programs	10,450	50,553	40,450	43,500	43,079
Grants	-		-	5,000	10,000
TOTAL REVENUES - PROGRAMS/EVENTS	27,532	94,196	53,450	61,000	65,579
EXPENDITURES - PROGRAMS AND EVENTS			,		,
Wages - Programs and Events	163,495	184,192	164,834	161,288	172,000
Benefits - Programs and Events	24,502	31,308	23,853	24,193	25,800
WCB - Instructors	24,002	51,500	20,000	24,100	20,000
Membership/Conference Fees	130	143	-	190	300
Training	687	1,331	48	950	2,000
Travel - Accomm & Transportation	94	1,618		1,900	2,000
Non Capital Equipment		4,583	4,656	4,750	5,000
Contracted Services - Instructors	11,753	28,580	24,881	23,750	25,000
Supplies Programming	8,629	13,413	10,360	11,500	11,500
Supplies - YLAP	2,418	3,401	10,300	12,500	12,500
Rental Space	5,000	10,000			12,000
Canada Day	458	2,500	3,046	5,000	5,000
Discovery Day	1,142	1,687	2,275	2,375	2,500
Celebration of Lights	7,244	8,360	7,396	7,000	7,500
TOTAL PROGRAMS & EVENTS EXPENSES:	225,552	291,116	251,385	255,396	271,100
NET - PROGRAMS & EVENTS EXPENSES	(198,020)	(196,920)	(197,935)	(194,396)	(205,521)
1 Increase of 6.5%					

RECREATION:	2020 Actual	2021 Actual	2022 YTD	2023 Provisional	2023 2nd Reading
REVENUE - AMFRC					
Merchandise/skate sharpening		2,460	1,250	2,000	1,331
Public Skating	2,348	6,848	9,391	10,000	10,001
Ice Fees	29,135	62,350	39,411	40,000	41,973
Curling Club Lease	-	4,000	4,000	4,000	5,000
Recreation Facility Rental	8,991	4,447	767	1,500	1,500
TOTAL REVENUES - AMFRC	40,474	80,105	54,819	57,500	59,805
EXPENDITURES - AMFRC					
Wages - AMFRC	231,739	195,246	202,978	184,898	212,000
Benefits - AMFRC	27,696	22,332	32,004	27,735	31,800
Building R & M - AMFRC	114,703	99,654	143,418	130,000	145,000
Equipment R & M	18,939	9,625	6,386	9,500	8,000
Electrical - AMFRC	108,328	129,939	85,587	130,000	125,000
Propane - AMFRC	1,606	40,662	2,901	1,425	2,000
Heating - AMFRC	110,856	77,389	98,551	95,000	105,000
Contracted Services	820	14,476	7,076	11,500	10,000
Supplies Operating - AMFRC	6,309	6,872	8,095	5,000	6,000
Equip Fuel - AMFRC	2,574	660	530	700	250
TOTAL AMFRC EXPENSES:	623,570	596,855	587,526	595,758	645,050
NET - AMFRC EXPENSES	(583,096)	(516,750)	(532,707)	(538,258)	(585,245)
REVENUE - WATERFRONT					
Fitness Passes	14,200	42,279	47,089	42,000	50,150
TOTAL REVENUES - WATERFRONT	14,200	42,279	47,089	42,000	50,150
EXPENDITURES - WATERFRONT					
Wages - Waterfront	23,565	9,727	9,238	16,606	9,500
Benefits - Waterfront	1,947	7,589	713	2,491	1,425
Building R & M	16,908	6,995	8,500	10,000	10,000
Equipment R & M	2,589	2,224	652	2,500	5,000
Electrical	4,282	5,670	6,850	7,410	7,500
Heating	4,052	11,788	6,760	9,500	7,500
Supplies Operating	3,881	1,502	2,399	3,325	3,000
TOTAL WATERFRONT EXPENSES:	57,224	45,495	35,112	51,832	43,925
NET - WATERFRONT EXPENSES	(43,024)	(3,216)	11,977	(9,832)	6,225
REVENUE - POOL					
Public Swim		9,789	13,053	12,500	13,901
Swimming Lessons		100	4,917	5,000	5,237
Swim Club		1,600	-	1,500	1,000
Rentals		97	-	250	250
TOTAL REVENUES - POOL	-	11,686	17,970	19,250	20,388
		,	,	,	,
EXPENDITURES - POOL					
Wages - Pool	1,555	102,069	107,588	93,866	100,000
Benefits - Pool	208	17,409	11,120	14,080	15,000
Membership/Conference		250	120	190	200
Training		2,243	5,996	7,125	6,000
Travel - Accommodation and Meals		358	1,019	1,900	1,250
Travel - Transportation		437	582	1,425	750

1 1

1

				2023	2023 2nd
RECREATION:	2020 Actual	2021 Actual	2022 YTD	Provisional	Reading
Building Repairs and Maintenance	13,117	19,601	33,620	22,500	32,500
Electrical	2,360	11,686	20,497	17,500	17,500
Heating	1,253	21,676	42,219	42,500	42,500
Supplies - lesson materials		726	-	950	500
Supplies - Operational		5,484	2,570	3,800	3,500
Swim Club Expenditures		377	208	475	500
Supplies - Lesson Material		-	329		500
Chemicals		2,311	4,384	4,750	4,500
TOTAL POOL EXPENSES:	18,493	184,627	230,252	211,060	225,200
NET - POOL EXPENSES	(18,493)	(172,941)	(212,282)	(191,810)	(204,812)
REVENUE - GREEN SPACE					
Rentals - Minto	445	3,319	8,333	4,500	8,500
Vendor Stalls	2,000	-	1,000	1,000	1,000
Commemorative Parks Donations		350	-	3,000	4,500
Misc Grant				10,000	20,000
Rentals - Parks & Greenspaces	2,140	2,456	3,062	2,500	3,261
Miscellaneous Revenue		2,158	5,000	5,000	2,500
TOTAL REVENUES - GREEN SPACE	4,585	8,282	17,395	26,000	39,761
EXPENDITURES - GREEN SPACE					
Wages	52,960	102,582	115,459	146,013	120,000
Benefits	5,675	10,095	11,675	21,902	18,000
Training	-	-	-	950	2,000
Non Capital Equipment	1,042	6,739	9,774	15,000	10,000
Repairs & Maintenance - Minto	10,906	6,489	1,491	see below	below
Repairs & Maintenance - Other	1,474	1,082	4,980	see below	below
Commemorative Parks Program	275	271	6,122	5,000	6,000
Equipment Repairs & Maintenance	219	1,753	1,303	4,000	2,000
Electric - Minto	6,624	6,031	6,092	11,400	7,500
Electric - Other	2,824	3,656	-	-	3,500
Contracted Services	24,414	30,231	33,999	30,000	35,000
Parks & Greenspace Maintenance	10,046	9,686	11,893	22,000	20,000
Trail Maintenance - Green Space	979	2,073	121	see above	above
Land Lease	150	300	400	475	500
Golf Course - Operating Lease	49,000	45,000	45,000	45,000	45,000
DC Minor Soccer	6,869	6,851	6,960	7,000	7,000
Community Garden	596	9,288	9,884	10,000	15,000
Equipment Fuel	92	-	-	475	-
TOTAL GREEN SPACE/PARK MTNCE EXPENSE	174,145	242,127	265,153	319,215	291,500
NET GREEN SPACE EXPENSES	(169,560)	(233,845)	(247,758)	(293,215)	(251,739)
	40				
TOTAL RECREATION REVENUES:	125,503	291,307	252,987	268,801	299,734
TOTAL RECREATION EXPENSES:	1,402,694	1,589,965	1,611,382	1,763,061	1,750,212
NET RECREATION EXPENSES	(1,277,191)	(1,298,658)	(1,358,395)	(1,494,260)	(1,450,478)
DEPARTMENTAL WAGES AND BENEFITS	742,417	838,522	813,483	891,034	841,225

1

#### City of Dawson Administration - Technology 10 Year Equipment Replacement Plan 2023-2031

		Replacement											
Description	Model Year	Cost	2023	2024	2025	2026	2027	2028	2029	2030	2031	Future	Notes
Communications													
Council Chamber AV System	2021	\$20,000	20,000										
Council Computers	2022	\$15,000				15,000							
Phone System	2013	\$15,000	15,000										
Website Upgrade	2018	\$15,000						15,000					
Server System													
Diamond Server	2022	\$7,500										7,500	
General Server	2021	\$25,000				25,000					25,000		
Backup Server	2021	\$25,000				25,000					25,000		
Other required Hardware	2021	\$10,000				10,000					10,000		
Workstations and Computers													
CAO and EA (computers and laptops)	2020/2021	\$11,000		2,000	2,000	5,000			2,000		5,000		
Front Cash	2021	\$2,500				2,500					2,500		
Finance department (4)	2021	\$10,000				10,000					10,000		
Planning department (2)	2021	\$9,000				5,000			4,000		5,000		
Protective Services (2)	2021	\$4,000							2,000		2,000		
Protective Services (Fire Alarm/trucks)	2023	\$7,000	7,000										Fire Alarm computer/Tablets
Public Works (8)	2021	\$12,000				6,000			6,000		6,000		
Recreation (7)	2021	\$14,000				12,000			2,000		12,000		
Self-isolating/Work from home	2020/2021	\$7,500				2,500	2,500				2,500		
Cable Equipment Upgrade	2023	\$50,000	50,000										
Total Expenditure			\$ 92,000	\$ 2,000	\$ 2,000	\$ 118,000	\$ 2,500	\$ 15,000	\$ 16,000	\$-	\$ 105,000	\$ 7,500	

Administration Equipment Reserve Opening Balance	\$ 171,109	\$ 129,109	\$127,109	\$125,109	\$7,	,109	\$ 4,609	\$ 1,609	\$ 609	\$ 609	\$ 609
Current Year Equipment Expenditures	(92,000)	(2,000)	(2,000)	(118,000)	(2,	,500)	(15,000)	(16,000)	-	(105,000)	(7,500)
Contribution from General surplus funds	-	-	-	-		-	12,000	15,000	-	105,000	
Contribution from Cable Reserve	50,000										
Administration Equipment Reserve YE Balance	\$ 129,109	\$ 127,109	\$ 125,109	\$ 7,109	\$ 4,	,609	\$ 1,609	\$ 609	\$ 609	\$ 609	\$ (6,891)

#### City of Dawson Protective Services 10 Year Equipment Replacement Plan 2023-2031

		Replacement											
Description	Model Year	Cost	2023	2024	2025	2026	2027	2028	2029	2030	2031	Future	Notes
Bylaw Vehicle	2013	\$54,000			-	54,000							in good condition
Bylaw Truck - hybrid	2023	\$60,000		60,000									unable to get suitable warranty in the
, ,		. ,		00,000									north/request change to hybrid
Rescue Truck	1999	\$100,000										100,000	supply issues
Command Vehicle	2016	\$60,000							60,000				
Heavy Equipment													
Fire Engine	2015	\$450,000								450,000			
Fire Engine	1998	\$450,000			450,000								orders are currently 48 months wait
Ladder Truck Upgrades	2023	\$25,000	25,000										vehicle donated/cost to outfit
Other Equipment													
Fire Extinguisher Training Unit	2014	\$35,000										35,000	no plans to replace yet
Jordair Air Compressor	2024	\$35,000		35,000									
Positive Pressure Fans	2020	\$8,000								8,000			
Extrication Equipment	2002	\$47,000							47,000				
Extrication Equipment	2018	\$55,000										55,000	
Extrication Jack Struts	2020	\$18,000										18,000	
SCBA Gear	2016	\$90,000	50,000	50,000									can be replaced over 2 years
Helmets	2000	\$13,000	10,000		5,000								approved in 2021/supply issue
Total Expenditure			\$ 85,000	\$ 145,000	\$455,000	\$ 54,000	\$-	\$-	\$107,000	\$458,000	\$-	\$ 208,000	

Protective Services Equipment Opening Balance	\$272,722	\$637,722	\$552,722	\$ 97,722	\$ 43,722	\$ 43,722	\$ 43,722	\$ 3,722	\$	722
Current Year Equipment Expenditures	(85,000)	(145,000)	(455,000)	(54,000)	-	-	(107,000)	(458,000)	(208,	,000)
Contribution from General surplus funds	-	-	-	-	-	-	20,000	5,000	8,	,000,
Outside Financing	450,000	60,000					47,000	450,000	200,	,000
Protective Services Equipment										
Reserve YE Balance	\$637,722	\$552,722	\$ 97,722	\$ 43,722	\$ 43,722	\$ 43,722	\$ 3,722	\$ 722	\$	722

#### City of Dawson Public Works 10 Year Equipment Replacement Plan 2023-2031

		Replacement										
Description	Model Year	Cost	2023	2024	2025	2026	2027	2028	2029	2030	2031	Future
Vehicles												
Pumphouse Service Truck	2012	\$100,000			100,000							
On Call truck	2018	\$45,000						45,000				
PW Truck	2009	\$45,000		45,000								
Plow Truck	2009	\$70,000							70,000			
PW Van	2016	\$50,000				50,000						
Building Maintenance Van	2015	\$50,000			50,000							
Landfill Truck	1997	\$50,000		50,000								
GMC	2020	\$55,000								55,000		
4x4 Pickup	2007	\$35,000										35,000
PW 3/4 ton truck	1990	\$52,000	52,000									
PW 1/2 ton truck	1989	\$60,000									60,000	
Heavy Equipment												
Dump Truck	2000	\$120,000					120,000					
Steam Trailer	2013	\$125,000							125,000			
In-Town Backhoe (Caterpillar)	2016	\$175,000				175,000						
Landfill Backhoe (Caterpillar)	2007	\$105,000										105,000
Backhoe (Rubber Tire)	2017	\$20,000					20,000					
Vactor Truck	1996	\$150,000				150,000						
Garbage/Recycling Collection Truck	2020	\$230,000	230,000									
PW Equipment												
Mobile Generator (York Street Lift Station)	1994	\$30,000										30,000
Mobile Generator (Bonanza Gold Lift Station)	1998	\$10,000			10,000							
Electrofusion Machine	2018	\$6,000						6,000				
Pipe Threader	2014	\$11,000								11,000		-
Plate Tamper	2015	\$8,000			8,000							
Main Lift	2015	\$15,000										15,000
Dri Prime Pump	2015	\$40,000										40,000
Snow Removal Eqipment	2017	\$15,000					15,000					
Total Expenditure			\$ 282,000	\$ 95,000	\$ 168,000	\$ 375,000	\$ 155,000	\$ 51,000	\$ 195,000	\$ 66,000	\$ 60,000	\$ 225,000

PW Equipment Reserve Opening Balance Current Year Equipment Expenditures		73,141 82,000)	\$ 121,141 (95,000)	. ,	. ,	\$ 53,141 (155,000)	. ,	\$ 47,141 (195,000)	. ,			5,141 5,000)
Water/Sewer Services Reserve	(20	02,000)	(95,000)	100.000	175.000	20.000	(31,000)	125,000	(00,000)			5.000
Gas Tax	23	30,000			150,000	20,000		.20,000				-
Contribution from General surplus funds									-			-
Waste Management Reserve			50,000			120,000			55,000		105	5,000
Road Maintenance Reserve			45,000		50,000	15,000	45,000	70,000			35	5,000
PW Equipment Reserve Ending Balance	\$ 12	21,141	\$ 121,141	\$ 53,141	\$ 53,141	\$ 53,141	\$ 47,141	\$ 47,141	\$ 36,141	\$-	\$ 36	6,141

#### City of Dawson Recreation Department 10 Year Equipment Replacement Plan 2023-2031

		Replacement											
Description	Model Year	Cost	2023	2024	2025	2026	2027	2028	2029	2030	2031	Future	Notes
Vehicles													
Toyota Tacoma	2013	\$60,000						60,000					
GMC Sierra	2011	\$60,000			60,000								
Ford F150 Passenger Van	2007	\$90,000					90,000						
Chev Express Passenger Van	2019	\$90,000							90,000				
Arena Equipment													
Skate Sharpener	2021	\$5,000				5,000							
Parks/Landscaping Equipment													
Trailer	2013	\$10,000						10,000					
Riding Mower	2013	\$16,500		16,500									
Husqvarna Roto-tiller	2010	\$5,000					5,000						
Minto Park Playground	2010	\$150,000								75,000		75,000	
Waterfront Interpretive Panels	2009	\$15,000											
Snow Dog - Snow Groomer	2023	\$10,000	10,000										single track self propelled snow groomer for skiing and fat biking
Bike Racks	2021	\$44,000	11,000	11,000									ž
Weight Room Equipment Replacement													
Precor Treadmill	2018	\$10,000		10,000									
Precor Treadmill	2021	\$10,000											
Precor Recumbent Bike	-	\$5,000		5,000									
Precor Bike	2013	\$5,000			5,000								
Precor Treadmill	2013	\$10,000			10,000								
Precor AMT	2013	\$8,000	8,000										
Precor AMT	2013	\$8,000	8,000										
Rowing Machine	2019	\$5,000				\$5,000							
Spin Bike	2022				\$3,000								
Total Expenditure			\$ 37,000	\$ 42,500	\$ 78,000	\$ 10,000	\$ 95,000	\$ 70,000	\$ 90,000	\$ 75,000	\$ -	\$ 75,000	

Recreation Equipment Reserve YE Balance	\$ 88,228	\$ 60,728	\$ 2,728	\$ 42,728	\$ 728	\$ 728	\$ 728	\$ 728	\$ 72
Unrestricted Surplus Recreation Capital Project Withdrawal				-	-	-			
Contribution from General surplus funds			20,000		53,000				
Outside Financing		15,000		50,000		70,000	90,000	75,000	75,00
Current Year Equipment Expenditures	(37,000)	(42,500)	(78,000)	(10,000)	(95,000)	(70,000)	(90,000)	(75,000)	(75,00
Recreation Equipment Reserve Opening Balance	\$125,228	\$ 88,228	\$ 60,728	\$ 2,728	\$ 42,728	\$ 728	\$ 728	\$ 728	\$ 72

## City of Dawson 2023 - 2025 Capital Project Plan Administration

	Project	Funding				
Projects:	Value	Source	2023	2024	2025	Future
Expenses:						
Restoration of CBC Building	1,227,000	В	250,000			
OCP Review	150,000	G				150,000
Records Management CP14	50,000	A	5,000			
Land Purchase	100,000	Н				100,000
North End Phase II Planning/Engineering	\$3,108,426	G	100,000	2,000,000	8,426	
Scope of Work Block Q	\$40,000	G	40,000			
Total Capital Projects	\$ 4,725,426		\$ 395,000	\$2,000,000		\$ 250,000
Funding:						
A - From General Surplus			5,000			
B - Gas Tax Funding			250,000			
C - Planning Development Reserve			-			
G - YG Contribution Agreement			140,000	2,000,000	8,426	150,000
H - Other Funding						100,000
Total Funding			\$ 395,000	\$2,000,000	\$ 8,426	\$ 250,000

#### City of Dawson 2023 - 2025 Capital Project Plan Protective Services

	Project	Funding						
Projects:	Value	Source	2023	2024	2024	2025	Future	Notes
Expenses:								
Backup Generator for City Office/Emergency operations	65,000	В	65,000					includes a new pad
Convert fire training facility to propane	220,000	E					220,000	
Upgrades to Training Facility	100,000	В	50,000	50,000				approved in 2021/delayed
Signage and installation (including Han)	30,000	E	15,000	15,000				
Space Needs Assessment (PS & PW)	40,000	В	40,000					approved in 2021/delayed
Total Capital Projects	\$ 505,000		\$ 170,000	\$ 65,000	\$-	\$ -	\$ 220,000	
Funding:								
B - Gas Tax Funding			155,000	50,000			50,000	
E - Other Grant Funding			15,000	15,000			220,000	
Total Funding			\$ 170,000	\$ 65,000			\$ 270,000	

#### City of Dawson 2023 - 2025 Capital Project Plan Public Works


	Project	Funding					
Projects:	Value	Source	2023	2024	2025	Future	Notes
Expenses:							
Energy Upgrade Project	509,380	В	100,000				approved in 2021/delayed
Water Treatment Plant Demolition	2,000,000	G				2,000,000	
Water Meter Supply and Installation RFP	1,039,500	В	585,500				approved in 2021/delayed
Phase 2 - Reservoir Construction	4,000,000	G					
Upsize Loop 4 Water Main	4,000,000	G		4,000,000			
5th Ave Sewer Replacement King St to Albert St	2,825,000	G	1,412,500				
Solid Waste Management	40,000	Н	15,000				
Diversion Centre	2,007,175	В	553,000				opening spring 2023
Household Collection Bins	70,000	В		70,000			
In House Upgrades to Water/Sewer/Drainage	400,000	А	50,000			350,000	
Lift Station Upgrade	150,000	В	20,000				
Elevator	73,810	Н	73,810				approved in 2022/delayed
Metal removal (landfill)	250,000	В	150,000	150,000			
Total Capital Projects	\$ 19,750,485		\$ 2,959,810	\$ 4,220,000		\$ 2,350,000	
Funding:							
A - Reserves (Water/sewer)			50,000			350,000	
B - Gas Tax Funding			1,408,500	220,000			
G - YG Contribution Agreement			1,412,500	4,000,000		2,000,000	
H - Other Funding			88,810				
Total Funding			\$ 2,959,810	\$ 4,220,000	\$-	\$ 2,350,000	

#### City of Dawson 2023 - 2025 Capital Project Plan Recreation

	Project	Funding					New	
Projects:	Value	Source	2023	2024	2025	Future	Initiative	Notes
Expenses:								
New Recreation Centre								
New Recreation Centre Planning	250,000	A.1		100,000	100,000			
Swimming Pool								
								Environmental Health Expectations have led to surprise mechanical upgrades prior to
Pool - Mechanical	40,000	A				40,000		opening in past years.
								Plan to attempt in-house fixes to address issues for 2023. If these do not work, we'll
Pool Floor - slopes and drains	80,000	1				80,000		source funding to do work in fall 2024. Quote for full replacement sourced in 2022.
								Currently ventilation definciencies have been overlooked. If we are required to follow
Ventilation Unit Completion	300,000	1				300,000	x	code, a full replacement may be necessary
								Staff has found cracks in certain areas. A proper assessment is not imminently
Structural Assessment	30,000	I		30,000			х	necessary, but should be considered to gauge long term health of strucutre
								Removal of defunct solar panels in 2022 caused damage to roof covering (tin). In-house
								patching has addressed immediate concerns, but full replacement of tin, including
Roof Replacement	60,000	1				60,000	х	repairs to structure should be done in next few years.
Art and Margaret Fry Recreation Centre								
								Sinking of building has created a large gap in outdoor wall. Portion of indoor wall which
								was most dangerous was replaced in 2020, but rest should be performed for safety
Zamboni Wall Repairs	15,000	A				15,000	х	reasons.
								Move office to First Aid Room. Install indoor playground equipment which could be
Indoor Playground & Office Replacement	100,000	В	100,000				х	moved to new facility
								Based on measurements in fall, and talk with engineers (WSP), things may have settled,
								however some additional bracing of cross members may be necessary should
Structural Upgrades	40,000	A				40,000		monitoring reveal additional movement
Minto Park & Concession Building								
								Tender has been issued and RFD is in council folders. Request it be funded by
								Downtown Revitilization (50%) and capital reserves (50%). Plan and project have been
Victory Garden - groundwork	39,500	A/E	39,500					in the works since 2018.
Storage Shed	25,000	1				25,000		
								Plan to re-surface and re-paint lines to accommodate multi-uses. Would attempt to
Redesign/Resurface Tennis and Basketball Courts	50,000	1				50,000		time work with court repairs in Whitehorse
	50,000	<u> </u>				50,000		Ongoing public concern with drainage at Park. May be due to high rain in 2022.
								However, should conditions persist, it may require an overhaul of infield and
Minto Field Drainage & Infield Upgrades	75,000					75,000		installation of proper mechanisms to drain park.
Waterfront Park & Building	.,					-,		
Exterior Painting - Waterfront Building	15,000	A		15,000			x	Entire building starting to show wear.
	,							Roof covering requires replacement. Plan to replace with historical tin. Has not been
								painted in 10 years and showing age. Centrally showcased facility in community. Fairly
Shingle Benjacement & Exterior Dainting Main Carebo	20,000	A/E	20,000				x	high prioirty.
Shingle Replacement & Exterior Painting - Main Gazebo	20,000	A/E	20,000				x	
								This work was approved as part of Downtown Revitilization in 2022. Panels have been
								reviewed with TH and DC Museum. Designer is updating panels for printing. Expect to
Interpretive Panels - Waterfront	7,500	E	7,500					install in June.
								Sourcing thermometer has been challenging. Clock removal in 2022 lessened outcry for
Waterfront Park Clock Replacement - Thermometer	10,000	i				10,000		immediacy in replacement.
Crocus Bluff Park & Concession Building								
Small picnic shelter Build - Pump Track	14,000		14,000				x	Funding already secured in 2022 from Community Foundations Canada.
Renovations to storage shed		A	7,500				x	Shed requires proper cladding
Fence Pump Track		A	I				l	

#### City of Dawson 2023 - 2025 Capital Project Plan Recreation

	Project	Funding					New	
Projects:	Value	Source	2023	2024	2025	Future	Initiative	Notes
Expenses:								
Crocus Bluff Design layout	25,000	1				25,000		Should be considered with new rec centre build and removal of recycling depot
Community Garden								
Greenhouse Build & Storage Shed Completion	10,000	A/I	10,000					Started in 2022. 80% funding secured through CDF
Wood Mulch - Playground/Community Garden	40,000	I				40,000		
Parks, Greenspaces, Trails								
Groundskeeping shed		A						
Ninth Avenue Trail Extension/Improvements	98,000	A/I	58,000	20,000	20,000			Secured 25% of funding from Trans Canada Trail for work completed in 2022-23. Plan to improve connector trails between King St and North End Park in 2023 / South end & extension in 2025.
Bike Exit Trails - Nankak Zhu to Judge St / Crocus Lookout to Harper St	60,000	В	60,000					
Trail Map - Signage	25,000	A	12,500	12,500				
Uptrack Trail to Top of Dome Interpretive Panels - Ninth Avenue	80,000 10,000	B	80,000		10,000			Contract was awarded in 2022. Will create a more accessible (10% grade), safer, single- uptrack trail, mainly for hikers, but also usable for keen bikers to go up only. Should be reviewed in 2023, 2024 and installed in 2025 Completed in 2022
Total Capital Projects	\$ 1,764,000		\$ 409.000	\$ 177,500	\$ 120.000	\$ 760,000		
	Ş 1,704,000		\$ 405,000	\$ 177,500	\$ 130,000	\$ 700,000		
Funding:								
A - Capital Reserves			104,000	32,500	15,000			
A.1 - Recreation Facility Reserves			-	100,000	100,000			
B - Gas Tax Funding			240,000					
C - Accumulated Surplus (Approved from Surplus)			9,500					carryforward unused from 2022
E - Downtown Revitalization			17,500					
F- CDF			2,000					
G - Other (FCM-TCT)			36,000					
I - Project Dependant on funding Source Secured			-	45,000	15,000	760,000		
Total Funding			\$ 409,000	\$ 177,500	\$ 130,000	\$ 760,000		



Fees and Charges 2023 Amendment Bylaw

Bylaw No. 2023-03

**WHEREAS** section 265 of the *Municipal Act*, RSY 2002, c. 154, and amendments thereto, provides that a council may pass bylaws for municipal purposes, and

#### WHEREAS

- (a) bylaw #13-05 establishes fees for certain services, and
- (b) council for the City of Dawson approved bylaw #13-05 being the *Fees and Charges Bylaw*, and
- (c) the City of Dawson is desirous of amending bylaw #13-05, now


**THEREFORE**, pursuant to the provisions of the *Municipal Act* of the Yukon, the council of the City of Dawson, in open meeting assembled, **ENACT AS FOLLOWS**:

## PART I - INTERPRETATION

- 1.00 Short Title
- 1.01 This bylaw may be cited as the *Fees and Charges 2023 Amendment Bylaw.*
- 2.00 Purpose
- 2.01 The purpose of this bylaw is to amend bylaw #13-05 being the *Fees and Charges Bylaw*.

#### 3.00 Definitions

- 3.01 In this Bylaw:
  - (a) Unless expressly provided for elsewhere within this bylaw the provisions of the *Interpretations Act (RSY 2002, c. 125)* shall apply;
  - (b) "city" means the City of Dawson;
  - (c) "council" means the council of the City of Dawson.



Fees and Charges 2023 Amendment Bylaw

Bylaw No. 2023-03

## PART II - APPLICATION

#### 4.00 Amendment

Appendix "A" of bylaw #13-05 is hereby repealed and replaced with the attached Appendix "A".

## PART III – FORCE AND EFFECT

## 5.00 Severability

5.01 If any section, subsection, sentence, clause or phrase of this bylaw is for any reason held to be invalid by the decision of a court of competent jurisdiction, the invalid portion shall be severed and the part that is invalid shall not affect the validity of the remainder unless the court makes an order to the contrary.

#### 6.00 Bylaw Repealed

6.01 Bylaw #2022-03 is hereby repealed.

#### 7.00 Enactment

7.01 This bylaw shall come into force on the day of the passing by council of the third and final reading.

## 8.00 Bylaw Readings


Readings	Date of Reading
FIRST	March 8, 2023
SECOND	
THIRD and FINAL	

William Kendrick, Mayor

**Presiding Officer** 

David Henderson, CAO

## **Chief Administrative Officer**

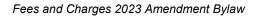


Fees and Charges 2023 Amendment Bylaw

Bylaw No. 2023-03

## PART IV – APPENDIX

Appendix A – Fees and Charges



FEES AND C	HARGES PROPOSED FOR 2023 (Draft #1)	Yellow highlight indicates 6.5% increase	2022	
Administration	Fee Description	Proposed	Fee	Unit
	Certified Bylaw	\$25.00	\$25.00	per bylaw
	NSF Cheque Service Charge	\$40.00	\$40.00	each
	Stop Payment Fee	\$35.00	\$35.00	each
	Processing Fee (tax Liens, land registrations)	\$50.00	\$50.00	each
	Document Search	\$50.00		each
	Tax Certificate	\$50.00	\$50.00	per property
	Administration of Non-Municipal program	5.00%	5.00%	value of program
Animal Control	Fee Description	Proposed	Fee	Unit
	License Fee, Annual - Dangerous animal	\$250.00	\$250.00	per year
	License Fee, Annual - Unspayed/Un-neutered Dog	\$75.00	\$75.00	per year
	License Fee, Lifetime - Spayed or Neutered Dog	\$40.00	\$40.00	per dog
	Feed and Care While Impounded	\$25.00	\$25.00	per animal, per day
	Impound - First Occurrence	\$25.00	\$25.00	per animal
	Impound - Second Occurrence	\$75.00	\$75.00	per animal
	Impound - Third Occurrence	\$125.00	\$125.00	per animal
	Impound - Fourth Occurrence	\$300.00	\$300.00	per animal
	Impound - Fifth and Subsequent Occurrences	\$500.00	\$500.00	per animal
	Replacement Tag	\$15.00	\$15.00	per unit
	Special Needs Dog	No Fee	No Fee	
Business Licensing	Fee Description	Proposed	Fee	Unit
	Local - Initial Business License Fee	\$125.00	\$125.00	per year
	Local - Additional Business License for same location	\$60.00	\$60.00	per year
	Regional - Business License Fee	\$210.00	\$210.00	per year
	Non-Local - Business License Fee	\$600.00	\$600.00	per year

FEES AND	CHARGES PROPOSED FOR 2023 (Draft #1)	Yellow highlight indicates 6.5% increase	2022	
Cable System	Fee Description	(17% increase)	Fee	Unit
	Analog Service - Residential Regular Rate	\$56.16	\$48.00	per month
	Analog Service - Residential Senior Rate	\$56.16	\$44.00	per month
	Analog Service - Single Unit Commercial Rate	\$56.16	\$48.00	per month
	Analog Service - Multi Unit Commercial / Institution:			
	Base Rate, plus	\$175.50	\$150.00	per month, plus room/site rate
	Room/Site Rate from May 1st to September 30th Inclusive	\$23.40	\$20.00	per room per month
	Room/Site Rate from October 1st to April 30th Inclusive	\$11.70	\$10.00	per room per month
	Digital Service - Residential Regular Rate	\$93.60	\$80.00	per month
	Digital Service - Residential Senior Rate	\$93.60	\$68.00	per month
	Digital Service - Programming Fee for Additional Digital Receiver	\$9.36	\$8.00	per month
	Digital Additional Programming:			
	Digital Specialty Packages #1 Educational, #2 Business & Info, #3 Variety &	4	4	
	Special Int, #4 Lifestyle, #5 Primetime, #7 Family & Kids	\$7.02	\$6.00	per package per month
	Digital Specialty Package #8 - Premium Movies	\$25.74	\$22.00	per package per month
	Digital Specialty Package - Entertainment HD	\$10.53	\$9.00	per package per month
	Digital Sports HD	\$9.36	\$8.00	per package per month
	Digital Sportnet World HD	\$40.95	\$35.00	per package per month
	Digital Network News HD	\$11.70	\$10.00	per package per month
	Digital Hollywood Suites HD	\$11.70	\$10.00	per package per month

FEES AND (	CHARGES PROPOSED FOR 2023 (Draft #1)	Yellow highlight indicates 6.5% increase	2022	
Cable System	Commercial Sportsnet (distribution in Lounges/Bars/Restaruants)	\$87.75	\$75.00	Seating capacity 51-100, per mont
	Commercial Sportsnet (distribution in Lounges/Bars/Restaruants)	\$99.45	\$85.00	Seating capacity 101-150, per mon
	High Definition Additional Programming:			
	Connection for new service:			
	Administration/Connection Fee (Connection already exists)	\$87.75	\$75.00	per connection
	Connection prior to the 15th of the month	1 month Levy	1 month Levy	
	Connection after 15th of the month	50% of Monthly Levy	50% of Monthly Levy	
	Service Charge - New Installation	Cost+15%	Cost+15%	per installation
	Service Charge - Late Penalty & Disconnection	10% of outstanding balance	10% of outstanding balance	per month
	Service Charge - Re-connection for Arrears	\$100.00 plus one month service	\$100.00 plus one month service	per re-connection
	Service Charge - Transfer (Name change only, same location)	\$29.25	\$25.00	per transfer
	Fibre Optic Rental	\$409.50	\$350.00	per month per 1 pair of fibre
	Additional Fibre Optic Rental	\$87.75	\$75.00	per month Per each additional pair of fibre
Camping Bylaw	Fee Description	Fee	Fee	Unit
	Fee to remove a tent	\$75.00	\$75.00	per tent
	Storage fee for tent	\$10.00	\$10.00	per tent per day
Cemetery	Fee Description	Fee	Fee	Unit
	Disinterment or Reinterment of any Cadaver	actual costs	actual costs	each
	Interment of a Cadaver - Normal Business Hours	\$625.00	\$625.00	each
	Interment of a Cadaver - Outside Normal Business Hours	actual costs	actual costs	each
	Interment of Ashes - Normal Business Hours	\$425.00	\$425.00	each
	Interment of Ashes - Outside Normal Business Hours	\$210 plus actual costs	\$210 plus actual costs	each
	Plot and Perpetual Care - Ashes	\$500.00	\$500.00	each
	Plot and Perpetual Care - Cadaver	\$750.00	\$750.00	each

FEES AND (	CHARGES PROPOSED FOR 2023 (Draft #1)	Yellow highlight indicates 6.5% increase	2022	
Development &				
Planning	Fee Description	Proposed	Fee	Unit
	Advertising - Required Advertising associated with any application	\$80	\$80	signage replacement fee
	Appeal to Council	\$105.00	\$105.00	per application
	Application to Consolidate	\$105.00	\$105.00	per application
	Cash in Lieu of on-site parking	\$3,100.00	\$3,100.00	per space
	Development Permit Application - Change of Use	\$0.00	\$0.00	per application
	Development Permit Application - Commercial, Institutional, Industrial, Multi- Residential, New Builds			
	Base Rate, plus	\$260.00	\$260.00	per application, plus square foot rate
	Square Foot Rate	\$0.25	\$0.25	per square foot of development
	Development Permit Application - Demolition	\$210.00	\$210.00	per application
	Demolition: Redevelopment Security Deposit	\$1.00	\$1.00	per square foot of lot
	Development Permit Application - Major Alteration (exterior or structural change to the primary structure on a lot)	\$105.00	\$105.00	per application
	Development Permit Application - Minor Alteration (decks and non-dwelling accessory structures)	\$25.00	\$25.00	per application
	Development Permit Application - Residential New Build (Single- Detached/Secondary Suite)	\$155.00	\$155.00	per dwelling unit
	Development Permit Application - Signage	\$25.00	\$25.00	per application
	Extension of Approval	\$105.00	\$105.00	per application
	OCP Amendment application	\$1,030.00	\$1,030.00	per application
	Permanent Road Closure Application	\$210.00	\$210.00	per application
	Planning - Designated Municipal Historic Site	\$0.00	\$0.00	per application
	Subdivision Application Fee	\$105.00	\$105.00	per lot created- Min. \$250-Max. \$1000
	Temporary Development Permit - Less than 7 days (not defined in bylaw)	\$25.00	\$25.00	per application
	Temporary Development Permit - More than 7 days (not defined in bylaw)	\$105.00	\$105.00	per application
	Variance Application	\$105.00	\$105.00	per application
	Zoning Amendment Application Fee	\$410.00	\$410.00	per application

FEES AND	CHARGES PROPOSED FOR 2023 (Draft #1)	Yellow highlight indicates 6.5% increase	2022	
Fire Protection	Fee Description	Fee	Fee	Unit
	Inspection Service: Third Party Requests for Business Premises	\$75.00	\$75.00	per hour
	Inspection Service: File Search	\$75.00	\$75.00	per hour
	Inspection Service: Request for on-site inspection	\$75.00	\$75.00	per hour
	Inspection Service: Non-routine inspection	\$75.00	\$75.00	per hour
	Burning Permit Application	\$0.00	\$0.00	per application
	False Alarm Responses:			
	1-2 responses per calendar year	\$0.00	\$0.00	
	3-5 responses per calendar year	\$250.00	\$250.00	per response
	greater than five responses per calendar year	\$500.00	\$500.00	per response
	Emergency Response			
	Base Rate, plus	\$500.00	\$500.00	per hour, per unit
	Disposable materials	\$0.00	\$0.00	
	Contracted Services	\$500 + actual costs	\$500 + actual costs	
	Confined Space Rescue Stand-by	\$500.00	\$500.00	per request
	Confined Space Rescue Response	\$500 + actual costs	\$500 + actual costs	per response
Public Works	Fee Description	Proposed	Fee	Unit
	Equipment Rental including operator:			
	Backhoe	\$159.75	\$150.00	per hour (one hour min.)
	Dump Truck	\$159.75	\$150.00	per hour (one hour min.)
	Labour:			
	Service Call / double time	\$159.75	\$150.00	per employee per hour (min 4 hrs)
	Service Call / time and half	\$128.00	\$120.00	per employee per hour (min 4 hrs)
	Service Call / normal business hours	\$85.00	\$80.00	per employee per hour (min 1 hr)
	Other:			
	External contractor and material mark-up	21.5%	21.5%	
	Municipal Dock Rental	\$112.00	\$105.00	per foot per season

FEES AND CHARGES PROPOSED FOR 2023 (Draft #1)	Yellow highlight indicates 6.5% increase	2022	
Recreation and			
Parks Fee Description	Proposed	Fee	Unit
Art & Margaret Fry Recreation Centre			
Arena Ice Rental - Adult	\$130.00	\$120.00	hour
Arena Ice Rental - Youth	\$65.00	\$60.00	hour
Arena Ice Rental - Tournament*	\$1,600.00	\$1,500.00	per tournament
Arena Ice Rental Tournament - Daily	\$700.00	new	daily
Arena Ice Rental - Tournament additional hours*	\$55.00	\$50.00	hour
Change fee	\$110.00	\$100.00	
Locker Rental Fee	\$60.00	\$50.00	per season
Arena Dry Floor	\$600.00	\$550.00	per day or part thereof
Arena Dry Floor - Non-profit	\$450.00	\$400.00	per day or part thereof
Arena Kitchen	\$190.00	\$175.00	per day or part thereof
Arena Kitchen - Non-profit	\$120.00	\$110.00	per day or part thereof
Arena Concession Area	\$50.00	\$45.00	per day or part thereof
Arena - Child Day Pass (3-12 years)	\$4.50	\$4.00	day
Arena - Chid 10 Punch Pass (3-12 years)	\$37.50	\$34.00	10 times
Arena - Child Season Pass (3-12 years)	\$160.00	\$150.00	season
Arena - Youth/Senior Day Pass (13-18 years; 60+)	\$5.50	\$5.50	day
Arena - Youth/Senior 10 Punch Pass (13-18 years; 60+)	\$45.00	\$42.00	10 times
Arena - Youth/Senior Season Pass (13-18 years; 60+)	\$200.00	\$185.00	season
Arena - Adult Day Pass (19-59 years)	\$6.50	\$6.00	day
Arena - Adult 10 Punch Pass (19-59 years)	\$52.50	\$48.00	10 times
Arena - Adult Season Pass (19-59 years)	\$225.00	\$210.00	season
Arena - Family Day Pass (related & living in one household)	\$14.00	\$13.00	day
Arena - Family 10 Punch Pass (related & living in one household)	\$115.00	\$108.00	10 times
Arena - Family Season Pass (related & living in one household)	\$500.00	\$470.00	season
Skate Sharpening	\$5.00	new	
Skate Sharpening - 10 Punch Pass	\$40.00	new	

EES AND CHARGES PROPOSED FOR 2023 (Draft #1)	Yellow highlight indicates 6.5% increase	2022	
Parks & Greenspace			
Minto or Crocus - Ball Diamond	\$130.00	\$120.00	per day or part thereof
Minto or Crocus - Ball Diamond*	\$910.00	\$850.00	season
Crocus - Day Camp	\$1,300.00	\$1,200.00	season
Crocus - Concession	\$120.00	\$110.00	per day or part thereof
Minto - Concession	\$160.00	\$150.00	per day or part thereof
Minto - Kitchen or Concession	\$80.00	\$75.00	per day or part thereof
Minto - Program Room - program	\$16.00	\$15.00	hour
Minto - Program Room - private event	\$45.00	\$40.00	first hour
Minto - Program Room - private event	\$16.00	\$15.00	each additional hour
Parks or Greenspace*	\$56.00	\$52.00	per day or part thereof
Gazebo*	\$56.00	\$52.00	per day or part thereof
Picnic Shelter*	\$56.00	\$52.00	per day or part thereof
Community Garden Plot	\$40.00	\$30.00	season
ecreation and			
arks Fee Description	Proposed	Fee	Unit
Dawson City Swimming Pool			
Swimming Pool Rental* - under 25 swimmers	\$130.00	\$120.00	hour
Swimming Pool Rental* - additional fee for 25+ swimmers	<u>\$35.00</u>	\$32.00	hour
Swimming Pool - Child Day Pass (3-12 years)	\$4.50	\$4.50	day
Swimming Pool - Chid 10 Punch Pass (3-12 years)	\$37.50	\$34.00	10 times
Swimming Pool - Child Season Pass (3-12 years)	\$160.00	\$140.00	season
Swimming Pool - Youth/Senior Day Pass (13-18 years; 60+)	\$5.50	\$5.00	day
Swimming Pool - Youth/Senior 10 Punch Pass (13-18 years; 60+)	\$45.00	\$40.00	10 times
Swimming Pool - Youth/Senior Season Pass (13-18 years; 60+)	\$200.00	\$180.00	season
Swimming Pool - Adult Day Pass (19-59 years)	\$6.50	\$6.00	day
Swimming Pool - Adult 10 Punch Pass (19-59 years)	\$52.50	\$48.00	10 times
Swimming Pool - Adult Season Pass (19-59 years)	\$225.00	\$210.00	season
Swimming Pool - Family Day Pass (related & living in one household)	\$14.00	\$13.00	day
Swimming Pool - Family 10 Punch Pass (related & living in one household)	\$115.00	\$108.00	10 times
Swimming Pool - Family Season Pass (related & living in one household)	\$500.00	\$470.00	season


FEES AND	CHARGES PROPOSED FOR 2023 (Draft #1)	Yellow highlight indicates 6.5% increase	2022	
	Equipment Rental			
	Cross Country Ski , Snowshoe, or Kicksled Package*	\$10.00		per day
	Cross Country Ski , Snowshoe, or Kicksled Package*	\$20.00		3 days
	Cross Country Ski , Snowshoe, or Kicksled Package*	\$40.00		7 days
	Cross Country Ski , Snowshoe, or Kicksled Package - Child (3-12)	\$5.00		per day
	Cross Country Ski , Snowshoe, or Kicksled Package - Child (3-12)	\$10.00		3 days
	Cross Country Ski , Snowshoe, or Kicksled Package - Child (3-12)	\$20.00		7 days
	Coffee Urns	\$11.00	\$10.50	per day or part thereof
	Picnic Table	\$13.00	\$12.00	per day or part thereof
	Fitness Centre			
	Fitness Centre*	\$8.00	\$7.00	day
	Fitness Centre*, **	\$37.50	\$35.00	month
	Fitness Centre*, **	\$95.00	\$88.00	3 months
	Fitness Centre*, **	\$175.00	\$165.00	6 months
	Fitness Centre*, **	\$340.00	\$319.00	year
	Deposits			
	Damage Deposit - Facility	\$350.00	\$350.00	fully refundable if conditions met
	Damage Deposit - Parks or Greenspace	\$100.00	\$100.00	fully refundable if conditions met
	Damage Deposit - Equipment	\$20.00	\$20.00	fully refundable if conditions met
	Deposit - Key (not a revenue item as fully refundable)	\$40.00	\$40.00	fully refundable if conditions met
	Program Cancellation	\$10.00	\$10.00	
	* indicates a 10% discount for youth, seniors or registered non-profit			
	** indicates a 10% discount for residents within the municipal boundary			
				· · · · ·
Traffic Control	Fee Description	Fee	Fee	Unit
	Erection of Barriers for Public Utility	\$350.00	\$350.00	occasion
	Road Closure - Daily Fee	\$50.00	\$50.00	For each day over three days
	Temporary Road Closure Application Fee	\$75.00	\$75.00	occasion
Vehicle for Hire	Fee Description	Fee	Fee	
	Vehicle for Hire License or Renewal	\$100.00	\$100.00	per application
	Vehicle for Hire Operator's permit	\$30.00	\$30.00	per application

FEES AND CH	HARGES PROPOSED FOR 2023 (Draft #1)	Yellow highlight indicates 6.5% increase	2022	
Waste Management	Fee Description	Proposed	Fee	Unit
	Waste Management Fee - Commerical Space	\$319.50	\$300.00	year
	Waste Management Fee - Institutional Residential	\$319.50	\$300.00	year
	Waste Management Fee - Non-vacant Institutional Space	\$319.50	\$300.00	year
	Waste Management Fee - Residential Unit (including B&B)	\$208.00	\$195.00	year
	Waste Management Fee - Mobile Refreshment Stands	\$22.00	\$20.80	week or portion thereof
	Waste Management Fee - Mobile Refreshment Stands	\$54.00	\$50.70	month
	Waste Management Fee - Mobile Refreshment Stands	\$162.00	\$152.10	season
		per council direction		
	Waste Management Fee - Vacant Institutional Commercial Lot	\$319.50	\$150.00	year
	Waste Management Fee - Vacant Institutional Residential Lot	\$319.50	\$150.00	year
	Waste Management Fee - Vacant Non-Institutional Commercial Lot	\$319.50	\$120.00	year
	Waste Management Fee - Vacant Non-Institutional Residential Lot	\$208.00	\$120.00	year
Tipping Fees				
	Half pickup load	\$75.00	new	
	Full pickup load	\$150.00	new	
	Dumptruck	\$600.00	new	
	by cubic meter	\$35.00	new	
	metals	placeholder - to come	new	

FEES AND C	HARGES PROPOSED FOR 2023 (Draft #1)	Yellow highlight indicates 6.5% increase	2022	
Water Delivery Service	Fee Description	Drenecod	Fee	11
Service	Fee Description	Proposed		Unit
	One delivery every two weeks	\$1,248.00	\$1,166.88	per year
	One delivery every two weeks	\$104.00	\$97.24	monthly installment payment
	One delivery per week	\$2,496.00	\$2,333.76	per year
	One delivery per week	\$208.00	\$194.48	monthly installment payment
Water and Sewer Services	Seniors Discount on Total Water and Sewer Charges	(\$86.25)	(\$115.00)	quarterly, fee reflected in Water & Sewer fees
Water Services	Fee Description	Proposed	Fee	Unit
	Private owned/occupied Residential/ Trondek Hwechin residential	\$677.00	\$635.59	per year - paid quarterly
	Privately owned/rental Residential - Seinor Discounted	\$394.00	\$370.03	per year
	Privately owned/rental Residential	\$677.00	\$635.59	per year - paid quarterly
	Commercial Residential	\$1,038.00	\$974.40	per year
	Hotel, motel, Inn, Hostel, Boarding Houses, Bed and Breakfast	\$130.00	\$103.66	per rentable room per year
	Non-Residential Cooking Facility - Commercial/Institutional Kitchens	\$546.00	\$512.58	per kitchen per year
	Non-Residential Cooking Facility - Community Halls	\$330.00	\$309.58	per kitchen per year
	Non-Residential Cooking Facility - Staff Kitchens	\$168.00	\$157.33	per kitchen per year
	Non-Residential Washroom - Restaurant, Lounge, Bar, Tavern, Casino	\$0.00		
	First (2) Units (Refer to Table "A" for unit calculation)	\$454.00	\$426.30	per unit per year
	Additional per unit rate for over (2) units (Refer to Table "A" for unit calculation)	\$146.00	\$137.03	per unit per year
	Non-Residential Washroom - Institutional	\$1,216.00	\$1,141.88	per washroom per year
	Non-Residential Washroom - Commercial and all other Non-Residential	\$195.00	\$182.70	per toilet / urinal per year
	Non-Residential Laundry Washing Machine - Institutional Washing Machine	\$1,216.00	\$1,141.88	per machine per year
	Non-Residential Laundry Washing Machine - Hotel/Motel Washing Machine	\$1,000.00	\$938.88	per machine per year
	Non-Residential Laundry Washing Machine - Hotel/Motel Guest Washing Machine	\$497.00	\$466.90	per machine per year
	Non-Residential Laundry Washing Machine - other Non-Residential Washing Machine	\$497.00	\$466.90	per machine per year
	Janitor Room - equiped with water outlet - Institutional	\$1,216.00	\$1,141.88	per janitorial room per year
	Janitor Room - equiped with water outlet - Commercial and all other Non-Residentia	\$195.00	\$182.70	per janitorial room per year
	R.V. Park/Campground	\$92.00	\$86.28	per serviced space per year

FEES AND (	CHARGES PROPOSED FOR 2023 (Draft #1)	Yellow highlight indicates 6.5% increase	2022	
	School	\$1,087.00	\$1,020.20	per classroom per year
	Car Wash	\$1,000.00	\$938.88	per year
	Sewage Disposal Facility	\$362.00	\$340.03	per year
	Public Shower & Staff Shower	\$313.00	\$294.35	per shower per year
	Stand Alone Sink	\$168.00	\$157.33	per sink per year
	Water-Cooled Air Condition, refrigeration or freezer unit and ice machines	\$114.00	\$106.58	per horsepower, per year
	Bulk water pick up at pumphouse	\$4.25	\$4.00	per cubic metre
	Disconnection or reconnection of private water service	1 hr labour + 1 hrs equip. rental including operator + materials OR actual costs, whichever is greater	1 hr labour + 1 hrs equip. rental including operator + materials OR actual costs, whichever is greater	
ewer Services	Fee Description	Proposed	Fee	Unit
	Private owned/occupied Residential /Trondek Hwechin residential	\$513.00	\$481.82	per year - paid quarterly
	Private owned/occupied Residential - Seinor Discounted	\$299.00	\$280.51	
	Privately owned/rental Residential /Trondek Hwechin residential	\$513.00	\$481.82	per year - paid quarterly
	Privately owned/rental Residential	\$128.00	\$120.46	quarterly installment
	Commercial Residential	\$790.00	\$741.76	per year
	Hotel, motel, Inn, Hostel, Boarding Houses, Bed and Breakfast	\$96.90	\$77.52	per rentable room per year
	Non-Residential Cooking Facility - Commercial/Institutional Kitchens	\$417.00	\$391.49	per kitchen per year
	Non-Residential Cooking Facility - Community Halls	\$252.00	\$236.95	per kitchen per year
	Non-Residential Cooking Facility - Staff Kitchens	\$126.00	\$118.48	per kitchen per year
	Non-Residential Washroom - Restaurant, Lounge, Bar, Tavern, Casino			
	First (2) Units (Refer to Table "A" for unit calculation)	\$345.00	\$324.52	per unit per year
	Additional per unit rate for over (2) units (Refer to Table "A" for unit calculation)	\$110.00	\$103.02	per unit per year
	Non-Residential Washroom - Institutional	\$927.00	\$870.54	per washroom per year
	Non-Residential Washroom - Commercial and all other Non-Residential	\$140.00	\$130.08	per toilet / urinal per year
	Non-Residential Laundry Washing Machine - Institutional Washing Machine	\$927.00	\$870.54	per machine per year
	Non-Residential Laundry Washing Machine - Hotel/Motel Washing Machine	\$763.00	\$716.01	per machine per year
	Non-Residential Laundry Washing Machine - Hotel/Motel Guest Washing Machine	\$379.00	\$355.43	per machine per year
	Non-Residential Laundry Washing Machine - other Non-Residential Washing Machine	\$379.00	\$355.43	per machine per year
	Janitor Room - equiped with water outlet - Institutional	\$927.00	\$870.54	per janitorial room per year

FEES AND CH	HARGES PROPOSED FOR 2023 (Draft #1)	Yellow highlight indicates 6.5% increase	2022	
	Janitor Room - equiped with water outlet - Commercial and all other Non-Residentia	\$148.00	\$139.08	per janitorial room per year
	R.V. Park/Campground	\$52.00	\$48.94	per serviced space per year
	School	\$826.00	\$775.24	per classroom per year
	Car Wash	\$763.00	\$716.01	per year
	Sewage Disposal Facility	\$274.00	\$257.56	per year
	Public Shower & Staff Shower	\$241.00	\$226.65	per shower per year
	Stand Alone Sink	\$126.00	\$118.48	per sink per year
	Disconnection or reconnection of private sewer service	2 hrs labour+2 hrs equip. rental including operator +material costs OR actual costs, whichever is greater	2 hrs labour+2 hrs equip. rental including operator +material costs OR actual costs, whichever is greater	
Water Delivery -		adjusted for 6.5% increase and 25%		
Seniors	Seniors Water Delivery:	reduction in sr discount		
	One delivery every two weeks, if eligibility requirements met per water delivery by	\$892.80	\$700.13	per year
	One delivery every two weeks, if eligibility requirements met per water delivery by		\$58.34	per monthly installment
	One delivery per week, if eligibility requirements met per water delivery bylaw	\$1,785.60	\$1,400.26	per year
	One delivery per week, if eligibility requirements met per water delivery bylaw	\$148.80	\$116.69	per monthly installment
W&S - Load Capacity	Load Capacity Charge-single family residential			
. ,	Single family residential	\$1,650.75	\$1,550.00	per unit (includes 2 bathrooms)
	Single family residential	\$442.00	\$415.00	per additional bathroom
	Multi-family or commercial property	\$442.00	\$415.00	per water outlet
TABLE A:				
151 - 200 = 8 units 201 - 250 = 10 units				
251 - 300 = 10 units	-			
301 - 350 = 12 units				
351 - max = 16 units				
Plus 2 units for each a	additional 50 seating capacity			



2023 Tax Levy Bylaw

Bylaw No. 2023-02

**WHEREAS** section 265 of the *Municipal Act*, RSY 2002, c. 154, and amendments thereto, provides that a council may pass bylaws for municipal purposes; and

**WHEREAS** section 55(2) of the *Assessment and Taxation Act* requires that each municipality shall levy taxes upon all taxable real property within its jurisdiction; and

**WHEREAS** section 55(3) of the *Assessment and Taxation Act* provides for the establishment of different classes of real property, and varied tax rates according to the class of real property to be taxed; now

**THEREFORE**, pursuant to the provisions of the *Municipal Act* of the Yukon, the council of the City of Dawson, in open meeting assembled, **ENACT AS FOLLOWS**:

## PART I - INTERPRETATION


## 1.00 Short Title

- 1.01 This bylaw may be cited as the 2023 Tax Levy Bylaw.
- 2.00 Purpose

The purpose of this bylaw is to levy taxes for the year 2023.

## 3.00 Definitions

- 3.01 In this Bylaw:
  - (a) Unless expressly provided for elsewhere within this bylaw the provisions of the Interpretations Act (RSY 2002, c. 125) shall apply;
  - (b) "city" means the City of Dawson;
  - (c) "council" means the council of the City of Dawson;
  - (d) "residential" means all property used primarily for residential purposes and designated one of the following assessment codes on the "City of Dawson Assessment Roll": REC, RMH, RS1, RS2, RSC, or RSM.
  - (e) "non-Residential" means all property used primarily for commercial, industrial and public purposes and designated one of the following assessment codes on the "City of Dawson Assessment Roll": CG, CMC, CMH, CML, CMS, INS, MHI, MSI, NOZ, OSP, PI, PLM, PRC, or QRY.



2023 Tax Levy Bylaw

Bylaw No. 2023-02

(f) "vacant residential" means all property classified as "Vacant" as defined in section 2.01 (g)(a) of the Taxation of Vacant Lands Policy (2022-02).

## PART II – APPLICATION

## 4.00 Tax Rates Established

- 4.01 A general tax for the year 2023 shall be levied upon all taxable real property in the City of Dawson classified "non-residential" at the rate of 1.94 percent.
- 4.02 A general tax for the year 2023 shall be levied upon all taxable real property in the City of Dawson classified "residential" at the rate 1.63 percent.

#### 5.00 Minimum Tax

- 5.01 The minimum tax for the year 2023 on any real property classified "residential" shall be eight hundred dollars (\$840.00) except for real property with a legal address in West Dawson where the minimum tax shall be three hundred and fifty dollars (\$350.00).
- 5.02 The minimum tax for the year 2023 on any real property classified "non-residential" shall be eleven hundred dollars (\$1,155.00).


## 6.00 Minimum Vacant Residential Land Tax

6.01 The minimum tax for the year 2023 on any real property classified as "vacant residential" shall be sixteen hundred dollars (\$1,600.00).

## PART III - FORCE AND EFFECT

#### 7.00 Severability

7.01 If any section, subsection, sentence, clause or phrase of this bylaw is for any reason held to be invalid by the decision of a court of competent jurisdiction, the invalid portion shall be severed and the part that is invalid shall not affect the validity of the remainder unless the court makes an order to the contrary.



2023 Tax Levy Bylaw

Bylaw No. 2023-02

#### 8.00 Bylaw Repealed

- 8.01 Bylaw 2022-04, and amendments thereto, are hereby repealed.
- 8.02 All previous year's tax levies as presented in property tax notices from the City of Dawson shall continue to apply.

#### 9.00 Enactment

9.01 This bylaw shall be deemed to have been in full force and effect on January 1, 2023.

#### 10.00 Bylaw Readings

Readings	Date of Reading	
FIRST	March 8, 2023	
SECOND		
THIRD and FINAL		

William Kendrick, Mayor

**Presiding Officer** 

David Henderson, CAO
Chief Administrative Officer